Frequency Distribution - Forecasts for: December-24

Total Federal Tax Revenue

BRL billion 5% 5% 4% % of Total Sample 4% 3% 3% 2% 1% [140 to 150] 150 10 1601 (160 to 170) 170 to 1801 (180 to 1901 Oct/2024 ---Nov/2024

Central Govt Net Revenue BRL billion

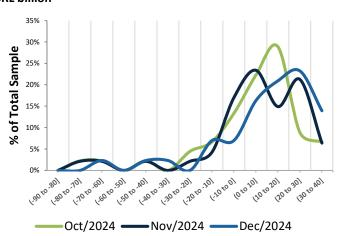
9% 8% - 9 7% - 9

Central Govt Total Expenditure

BRL billion 40% 35% % of Total Sample 30% 25% 20% 15% 10% 5% [150 to 160] 160 to 1701 [170 to 180] [180 to 190] Oct/2024 — Nov/2024 -Dec/2024

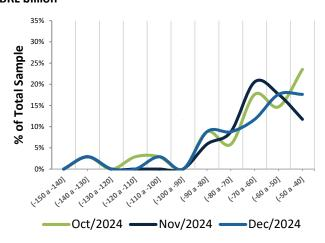
Central Govt Primary Balance

BRL billion



Central Govt Fiscal Balance

BRL billion

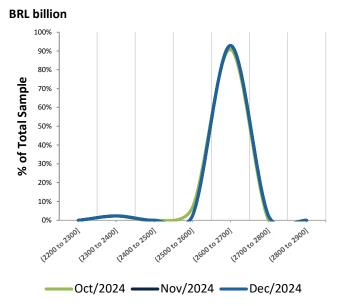


^{*}The surveys are conducted in a monthly basis and the market forecasters must post their estimates up to the 5th work day of the month.

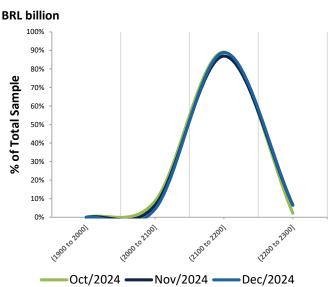
^{**} The character "(" means that the value does not belong to the interval, while the character ")" means the value does belong to the interval.

Frequency Distribution - Forecasts for 2024

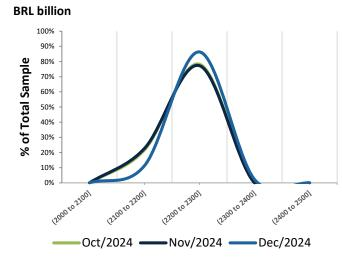
Total Federal Tax Revenue



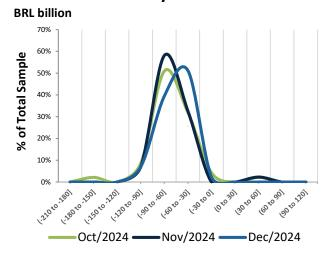
Central Govt Net Revenue



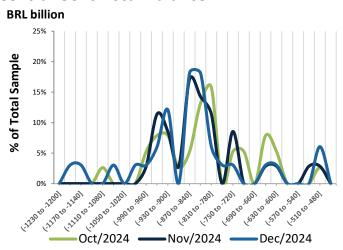
Central Govt Total Expenditure



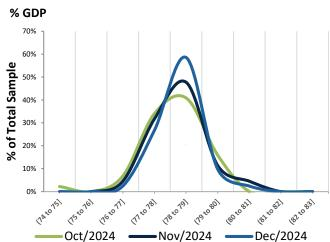
Central Govt Primary Balance



Central Govt Fiscal Balance



General Govt Gross Debt



^{*}The surveys are conducted in a monthly basis and the market forecasters must post their estimates up to the 5th work day of the month.

^{**} The character "(" means that the value does not belong to the interval, while the character "]" means the value does belong to the interval.