### Frequency Distribution - Forecasts for: October-24

### **Total Federal Tax Revenue**

**BRL** billion

5% 5% 4% 4% 3% 3%

# % of Total Sample 2% 1% 0% [170 to 180] (190 to 200) (200 to 210) (210 to 220)

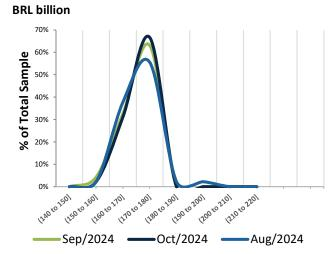
---Oct/2024

Aug/2024

#### **Central Govt Net Revenue BRL** billion

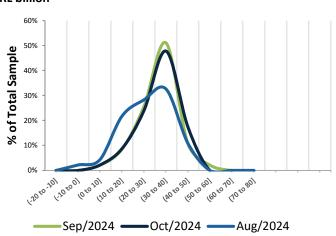
60% 50% % of Total Sample 40% 30% 20% 10% [160 to 170] 210102101 (190 to 2001 730 to 2401 Sep/2024 Oct/2024 Aug/2024

# **Central Govt Total Expenditure**



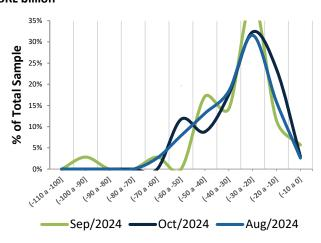
# **Central Govt Primary Balance**

**BRL** billion



#### **Central Govt Fiscal Balance**

**BRL** billion

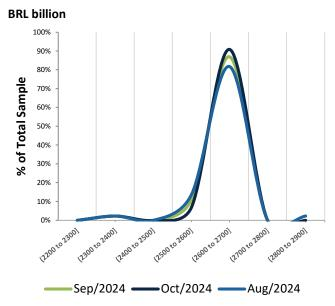


<sup>\*</sup>The surveys are conducted in a monthly basis and the market forecasters must post their estimates up to the 5th work day of the month.

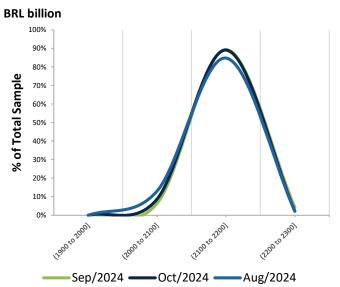
<sup>\*\*</sup> The character "(" means that the value does not belong to the interval, while the character ")" means the value does belong to the interval.

## Frequency Distribution - Forecasts for 2024

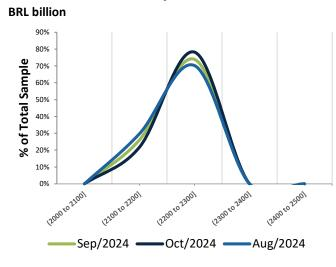
## **Total Federal Tax Revenue**



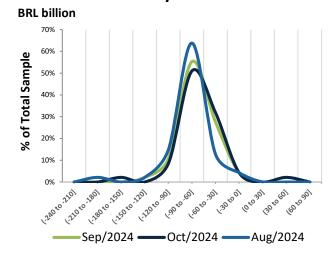
## **Central Govt Net Revenue**



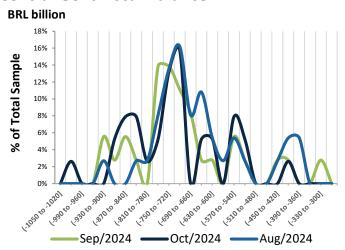
# **Central Govt Total Expenditure**



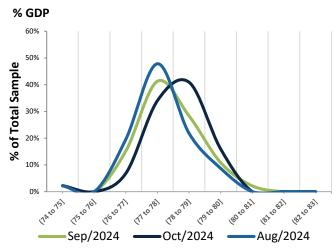
## **Central Govt Primary Balance**



# **Central Govt Fiscal Balance**



#### **General Govt Gross Debt**



<sup>\*</sup>The surveys are conducted in a monthly basis and the market forecasters must post their estimates up to the 5th work day of the month.

<sup>\*\*</sup> The character "(" means that the value does not belong to the interval, while the character "]" means the value does belong to the interval.