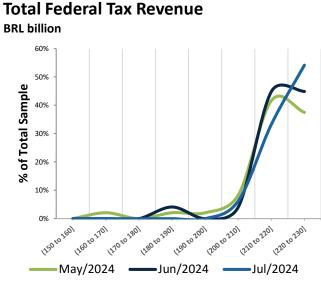
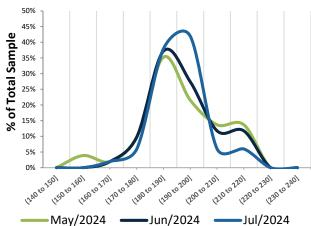
Frequency Distribution - Forecasts for: July-24

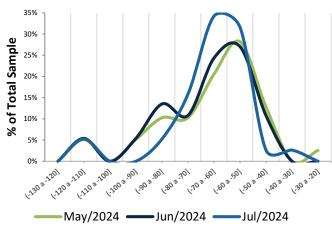


Central Govt Total Expenditure BRL billion



Central Govt Fiscal Balance

BRL billion



May/2024 **Central Govt Primary Balance BRL** billion 50% 45% ٩ 40% 35% 30%

Central Govt Net Revenue

BRL billion

% of Total Sample

60%

50%

40%

30%

20%

10%

0%

130 10 1401

140001501

1150101601

1460 00 1701

110101801

Jun/2024

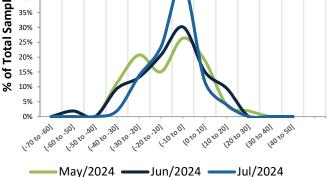
1180101901

120102001

1200 to 2201

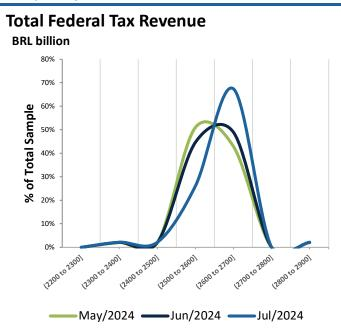
Jul/2024

1210102201

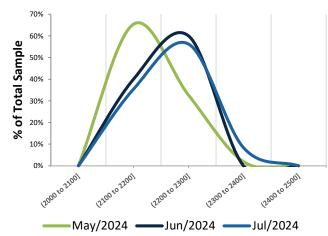


^{*}The surveys are conducted in a monthly basis and the market forecasters must post their estimates up to the 5th work day of the month. ** The character "(" means that the value does not belong to the interval, while the character ")" means the value does belong to the interval.

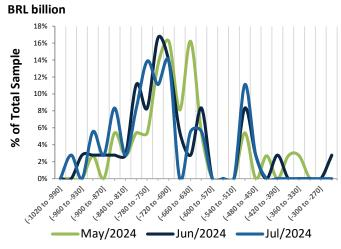
Frequency Distribution - Forecasts for 2024

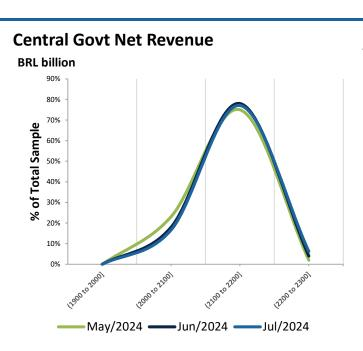


Central Govt Total Expenditure BRL billion

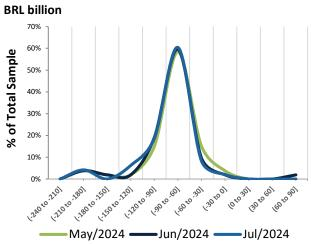


Central Govt Fiscal Balance

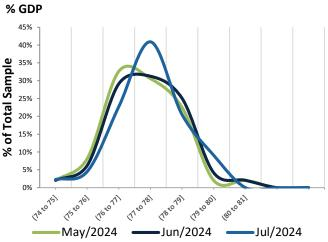




Central Govt Primary Balance



General Govt Gross Debt



*The surveys are conducted in a monthly basis and the market forecasters must post their estimates up to the 5th work day of the month.

** The character "(" means that the value does not belong to the interval, while the character "]" means the value does belong to the interval.