

# Newsletter Infrastructure Debentures

And other financial instruments under the terms of Law # 12,431 dated june 24,2011 - ("Law 12,431") Real Estate Receivables Ceertificates - CRI's and Ivestment Funds

June 2017 43 th Edition



### **Newsletter**

### **Infrastructure Debentures**

If there is an express provision in the debetures indenture.

This resolution only applies to bonds issed bettween April 12, 2016 and December 31, 2017.



Objective: Law 12,431/11

In order to promote private long-term financing of investments, in particular infrastructure, the Federal Government enacted Law # 12,431 which provides tax breaks for capital market instruments, creating alternative sources of long-term funding.

The Law provides for zero income tax on interest earned and capital gains for nonresidents and Brazilian individuals. It introduced two types of local currency fixed-income instruments:

- Capex Bond/Funds when the tax break applies to non-residents only;
- Infrastructure Bond/Funds when the tax break applies to both residents and non-residents.

A 10 percentage point reduction of the income tax rate applies for financial institutions.

The same tax benefits apply to Private Equity Funds that invest in infrastructure (FIP - IE).

Brazilian
Infrastructure Bonds
(main features)

Minimum duration of 4 years at issuance (6 years in the case of FIDC);

Fixed rate or inflation-linked;

There should be no repurchase by issuer during the first 2 years after the issuance date;

No resale commitment undertaken by the buyer;

Periodic interest payments (if applicable) of no less than 180 days;

The instrument must be registered in a regulated securities market authorized by the Central Bank of Brazil or the Brazilian Securities Commission;

Simplified procedure showing isser's commitment to allocate raised funds in future payments or reimbursements of expenses, costs or liabilities related to investment projects;

Dollar-denominated instruments are not eligible for the tax breaks;

Public Issuance (Securities Comission Instruction 400) or Public Issuance with Restricted Efforts (Securities Comission Instruction 476).

The National Monetary Council (CMN) Resolution 4,476 of April 11, 2016 authorizes the anticipated settlement of debentures at the issuer sole discretion, since it cumulatively meets the following requirements:

After at least four years from the debentures issuance date; and

# Secretariat for Economic Monitoring

Article 2 of Law No. 12,431/2011, regulated by Decree No. 8,874/2016, provides tax benefits for infrastructure projects through specific financial intruments making it a lon-term funding mechanism via capital markets vis a vis traditional funding sources for infrastructure projects in strategic sectors.

In june 2017, a total of 1 (one) infrastructure debentures were issued in the energy sector (Wind Energy, Transmission Lines). The total amount authorized in the period was R\$ 100 million, which corresponds to 6% of the total issued, R\$ 1,6 billion in 2017

Regarding total Issuances distruted Through Public Offers (Brazilian Securities and Exchange Commission - CVM No. 400/2003) and Restricted Offers (Brazilian Securities and Exchange Commission - CVM No. 476/2009), the individual investors participation accounted for R\$ 9,5 billion of the total amount until june 2017, corresponding to 45% of all incentive debentures issued since 2012.

The volume of tax-benefited debentures traded in the secondary markets exceeded the volume of non-tax benefited debentures. In February, the traded volume for tax-benefited debentures was 2,5% against 0,7% for non-tax benefited debentures.

Regarding Anbima Debentures Index (Índice de Debentures Anbima - IDA), over the past 12 months the IDA-DI's value rose 15%, against an increase of 12% in the IDA-IPCA (National Consumer Price Index (IPCA)-CPI) Infrastructure and 17% in the IDA-IPCA Exclusive Infrastructure. Looking at risk measures, over the past 12 months the IDA-IPCA Infrastructure outpaced the other indexes due to the longer Duration of the portfolio, with a risk rate of approximately 5%, compared to 0,1% and 4% for IDA-DI (Interbank Deposits - DI) and IDA-IPCA Exclusive Infrastructure, respectively.

Regardin Infrastructure Funds, the percentage investement in Debentures through june 2017 in Fixed Income Funds (Fundos de Renda Fixa - FIRF), was 78%, while investments in credit rights in Investment Fund Quota Funds (Fundos em Cotas de Fundos - FIC) and Direct Credit Funds (Dundos em Direitos Creditórios - FIDC) reached 100% and 95% respectively, of Net Equity (NE).

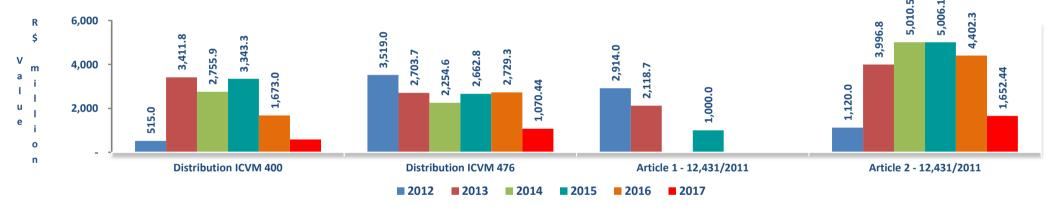
Law No. 12,431/11 prescribes a minimum investment of 85% of Net Equity in infrastructure projects (debentures, quota funds, and dirct credits), although in the firts two years from the first pay-in, the minimum permitted percentage of infrastructure assets relative to Net Equity is 67%.



### Law # 12,431/2011 (Articles 1 and 2) - CAPEX and Infrastructure Bonds Issued: 2012 - 2017

INFO ACTOLICTUDE DEDENITUDES			Value	(R\$ million)			Total Value leaved
INFRASTRUCTURE DEBENTURES	2012	2013	2014	2015	2016	2017	Total Value Issued
Distribution ICVM 400 (1)	515.0	3,411.8	2,755.9	3,343.3	1,673.0	582.0	12,281.0
Distribution ICVM 476 (2)	3,519.0	2,703.7	2,254.6	2,662.8	2,729.3	1,070.4	14,939.8
Total	4,034.0	6,115.5	5,010.5	6,006.1	4,402.3	1,652.4	27,220.8
Article 1 - 12,431/2011 (3)	2,914.0	2,118.7	0.0	1,000.0	0.0	0.0	6,032.7
Article 2 - 12,431/2011 (4)	1,120.0	3,996.8	5,010.5	5,006.1	4,402.3	1,652.4	21,188.1
Total	4,034.0	6,115.5	5,010.5	6,006.1	4,402.3	1,652.4	27,220.8

### CAPEX and Infrastructure Bonds Issued - R\$ million: 2012 - 2017



Source: Anbima - Brazilian Financial and Capital Markets Association and Ministerial Orders Elaborated by COGTR/Seae/MF

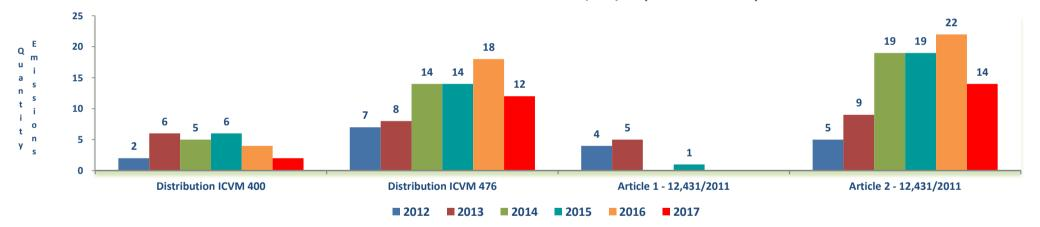
- (1) CVM Ruling 400 Public Offer
- (2) CVM Ruling 476 limited public offering in which up to 50 qualified investors can participate.
- (3) CAPEX Bonds (also referred to as Law # 12,431 article 1 debenture) tax-exempt bond for non-residents. Funds raised must be used in capital expenditures.
- (4) Infrastrucuture Bond (also referred to as Law # 12,431 article 2 debenture) tax-exempt bond for resident natural persons. A ten-percentage point Ten percentage-point reduction for local companies. Funds raised must be used in infrastrucuture investiments or in research, development and innovation-intensive economic production.



### Projects that have issued CAPEX and infrastructure bonds in compliance with Law # 12,431/2011 (Articles 1 and 2): 2012 - 2017

INFRACTRICTURE DEPENDING			Numbe	er of issuances			Total Number of
INFRASTRUCTURE DEBENTURES	2012	2013	2014	2015	2016	2017	Issuances
Distribution ICVM 400 (1)	2	6	5	6	4	2	25
Distribution ICVM 476 (2)	7	8	14	14	18	12	73
Total	9	14	19	20	22	14	98
Article 1 - 12,431/2011 (3)	4	5	0	1	0	0	10
Article 2 - 12,431/2011 (4)	5	9	19	19	22	14	88
Total	9	14	19	20	22	14	98

### Number of CAPEX and infrastructure bonds issued - Law # 12,431/11 (Articles 1 and 2): 2012 - 2017



Source: Anbima - Brazilian Financial and Capital Markets Association and Ministerial Orders Elaborated by COGTR/Seae/MF

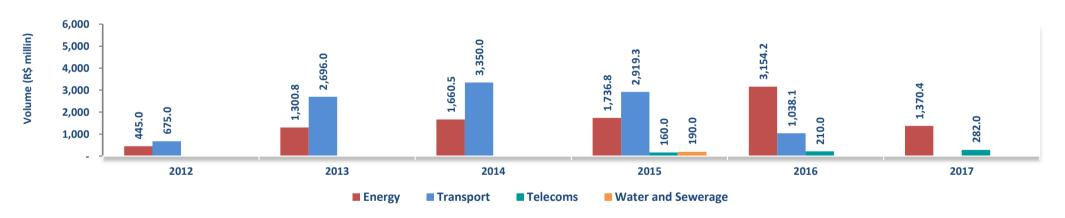
- (1) CVM Ruling 400 Public Offer
- (2) CVM Ruling 476 limited public offering in which up to 50 qualified investors can participate.
- (3) CAPEX Bonds (also referred to as Law # 12,431 article 1 debenture) tax-exempt bond for non-residents. Funds raised must be used in capital expenditures.
- (4) Infrastrucuture Bond (also referred to as Law # 12,431 article 2 debenture) tax-exempt bond for resident natural persons. A ten-percentage point Ten percentage-point reduction for local companies. Funds raised must be used in infrastrucuture investiments or in research, development and innovation-intensive economic production.



# Law # 12,431/2011 (Articles 1 and 2) - CAPEX and Infrastructure Bonds Issued: 2012 - 2017 (by sector)

Sector Debenture			Value	(R\$ million)			Total Value Issued	
Sector Dependire	2012	2013	2014	2015	2016	2017	Total value issueu	
Energy	445.0	1,300.8	1,660.5	1,736.8	3,154.2	1,370.4	9,667.7	
Transport	675.0	2,696.0	3,350.0	2,919.3	1,038.1	0.0	10,678.4	
Telecoms	0.0	0.0	0.0	160.0	210.0	282.0	652.0	
Water and Sewerage	0.0	0.0	0.0	190.0	0.0	0.0	190.0	
Total	1,120.0	3,996.8	5,010.5	5,006.1	4,402.3	1,652.4	21,188.0	

### CAPEX - and Infrastructure Bonds Issued - 2012 a 2017



Source: Anbima and Ministerial Ordinances Elaborated by COGTR/Seae/MF

### Note:

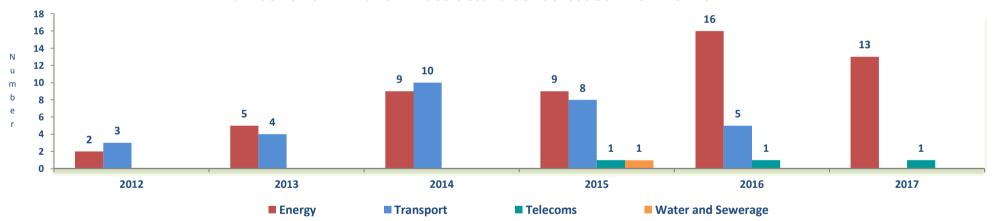
Securities linked to investments in infrastructure, referred to in article 2 of Law 12.431, of 2011. Local currency, exempt from Income Tax for resident individuals. A different tax rate must apply for local companies. The funds raised must be used for investments in infrastructure or in economic production intensive in research, development and innovation.



# Number of CAPEX and infrastructure bonds issued - Law # 12,431/11 (Articles 1 and 2): 2012 - 2017 (by sector)

				Number			Total Number of
Sector Debenture	2012	2013	2014	2015	2016	2017	Total Number of Issuances
Energy	2	5	9	9	16	13	54
Transport	3	4	10	8	5	0	30
Telecoms	0	0	0	1	1	1	3
Water and Sewerage	0	0	0	1	0	0	1
Total	5	9	19	19	22	14	88

### Number of CAPEX and infrastructure bonds issued - 2012 a 2017



Source: Anbima and Ministerial Ordinances Elaborated by COGTR/Seae/MF

### Note:

Securities linked to investments in infrastructure, referred to in article 2 of Law 12.431, of 2011. Local currency, exempt from Income Tax for resident individuals. . A different tax rate must apply for local companies. The funds raised must be used for investments in infrastructure or in economic production intensive in research, development and innovation.







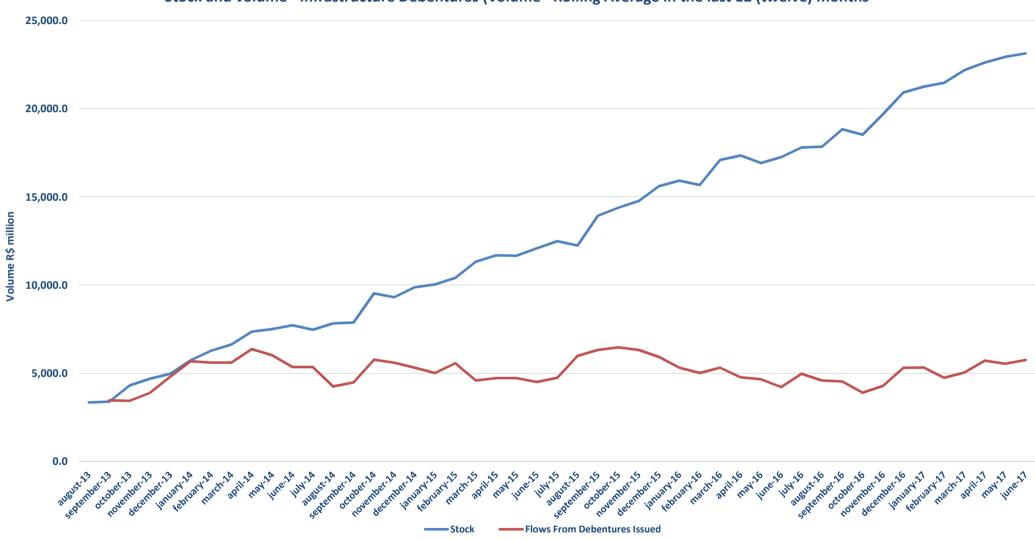
Source: Anbima

Elaborated by COGTR/Seae/MF

Note: Duration of macaulay expressed in years (252 d.u.)
Consumer Price Index - CPI (IPCA)



### Stock and volume - Infrastructure Debentures (Volume - Rolling Average in the last 12 (twelve) months



Souce: Anbima and Ministerial Ordinances Elaborated by COGTR/Seae/MF

Note: Sum of the emission values of the last 12 months.



### CAPEX Bonds: Law # 12,431/2011 - Project Bonds - (Article 1)1 - Non-Residents/ 2012

Issuer	Ticker	Emission Date	Offer type	Maturity (years)	Value (R\$ million)	Yield	Sector	Spread Over NTN-B	Rating (local)
Minerva S/A.	BEEF13	6/20/2012	ICVM 476	10	450.0	Prefixado 16,95%	Alimentos	N/D	BB (bra) Fitch
Rio Canoas Energia S/A.	RCNE22	8/15/2012	ICVM 476	12	75.0	IPCA + 7,89%	UHE - Hidrelétricas	N/D	N/D
OGX Petróleo e Gás S/A (Em Recuperação Judicial)	OGXP11	9/28/2012	ICVM 476	10	2,025.0	Prefixado 10,50%	Petróleo e Gás	N/D	A+ (bra) Fitch
BR Malls Participações S/A.	BRML13	12/17/2012	ICVM 476	11	364.0	Prefixado 13,49%	Centros Comerciais	N/D	AA+ (bra) Fitch
				Total	2,914.0				

### CAPEX Bonds: Law # 12,431/2011 - Project Bonds - (Article 1)1 - Non-Residents/2013

Issuer	Ticker	Emission Date	Offer type	Maturity (years)	Value (R\$ million)	Yield	Sector	Spread Over NTN-B	Rating (local)
Marfrig Alimentos S/A.	MRFG14	3/22/2013	ICVM 476	6	570.0	Prefixado 15,85%	Alimentos	N/D	AA+ (bra) Fitch
OAS S.A.	OAEP18 OAEP28	7/11/2013	ICVM 476	11	347.4 347.4	Prefixado 9,47%	Saneamento e Estaleiro	N/D	BB+sf (bra) Fitch
Centrad - Conc. Centro Adm. Distrito Federal S/A.	CTRD11 CTRD21	7/11/2013	ICVM 476	5	50.0 50.0	IPCA + 7,97%	Imobiliário	N/D	N/D
Holcim (BRASIL) S/A	HOLC11	10/1/2013	ICVM 476	10	450.0	Prefixado 14%	Cimento	N/D	N/D
Raizen Energia S/A	RESA31	10/15/2013	ICVM 400	7	304.0	IPCA + 6,38%	Produção de Açúcar e Etanol	N/D	brAAA (S&P)
				Total	2,118.7				

Source: Anbima, Rating reports and Debentures Agreements

Elaborated by COGTR/Seae/MF

- (1) CAPEX Bonds (also referred to as Law # 12,431/2011 article 1 debenture) Local currency IOF and tax-exempt bond for non-residents. The funds raised will be used for investments.
- (2) Consumer Price Index CPI (IPCA)



### CAPEX Bonds: Law # 12,431/2011 - Project Bonds - (Article 1)1 - Non-Residents/ 2015

Issuer	Ticker	Emission Date	Offer type	Maturity (years)	Value (R\$ million)	Yield	Sector	Spread Over NTN-B	Rating (local)
AMBEV S/A	ABEV11	10/30/2015	ICVM 476	6	1,000.0	Prefixado 14,47%	Bebidas	N/D	brAAA (S&P)
				Total	1,000.0				

Source: Anbima, Rating reports and Debentures Agreements Elaborated by COGTR/Seae/MF

### Note:

- (1) CAPEX Bonds (also referred to as Law # 12,431/2011 article 1 debenture) Local currency IOF and tax-exempt bond for non-residents. The funds raised will be used for investments.
- (2) Consumer Price Index CPI (IPCA)

### Infrastructure Bonds: Law # 12,431/2011 - Project Bonds - (Article 2)1 - 2012

Issuer	Ticker	Emission Date	Offer type	Maturity (years)	Duration² (years)	Value (R\$ million)	Yield	Sector	Spread Over NTN-B	Rating (local)
Linhas de Transmissão de Montes Claros S/A.	LTMC12	8/15/2012	ICVM 476	17	12.9	25.0	IPCA + 8,75%	Energia	4.51%	N/D
ALL - América Latina Logística Malha Norte S/A.	FERR18	9/25/2012	ICVM 476	8	5.7	160.0	Prefixado 10,10%	Transporte	N/D	A (bra) Fitch
Autoban - Concessionária Sistema Anhanguera - Bandeirantes S/A	ANHB24	10/15/2012	ICVM 400	5	4.3	135.0	IPCA + 2,71%	Transporte	0.01%	brAAA (S&P)
Santo Antonio Energia S/A.	SAES12	12/27/2012	ICVM 476	10	6.2	420.0	IPCA + 6,20%	Energia	3.11%	N/D
Cart - Concessionária Auto Raposo Tavares S/A	CART12	12/15/2012	ICVM 400	12	7.9	380.0	IPCA + 5,80%	Transporte	2.41%	A1 (br) Moody's
					Total	1,120.00				

Source: Anbima, Rating reports and Debentures Agreements Elaborated by COGTR/Seae/MF

- (1) Infrastructure Bonds (also referred to as Law # 12,431 article 2 debênture) Tax-exempt bond for resident natural persons. A ten-percentage point 15% company income tax rate (ten percentage-point reduction) for local companies. Funds raised must be used in infrastructure investments or in research, development and inovation-intensive economic production.
- (2) In this presentation we consider duration (Macauley duration) as a measure of the sensitivity of the price (value of principal) of a infrastructure Bond expressed as a number of years. This indicator involving present value, yield, coupon and final maturity.
- (3) Consumer Price Index CPI (IPCA)



### Infrastructure Bonds: Law # 12,431/2011 - Project Bonds - (Article 2)1 - 2013

Issuer	Ticker	Emission Date	Offer type	Maturity (years)	Duration <sup>2</sup> (years)	Value (R\$ million)	Yield	Sector	Spread Over NTN-B	Rating (local)
Interligação Elétrica do Madeira S/A.	IEMD12	3/18/2013	ICVM 476	12	7.0	350.0	IPCA + 5,50%	Energia	1.69%	N/D
Concessionária Ecovias dos Imigrantes S/A.	ECOV12	4/15/2013	ICVM 400	7	5.9	200.0	IPCA + 3,80%	Transporte	0.00%	brAAA (S&P)
Concessionaria Ecovias dos imigrantes 3/A.	ECOV22	4/13/2013	ICVIVI 400	11	8.3	681.0	IPCA + 4,28%	Transporte	0.20%	DIAAA (SQF)
Concessionária Rodovias do Tietê S/A.	RDVT11	6/15/2013	ICVM 400	15	7.4	1,065.0	IPCA + 8,00%	Transporte	2.16%	Aa2 (br)- Moody's
Jauru Transmissora de Energia S/A.	JAUR12	6/15/2013	ICVM 476	18	10.4	39.0	IPCA + 8,00%	Energia	2.29%	brAA- (S&P)
Norte Brasil Transmissora de Energia S/A	NRTB11	9/15/2013	ICVM 476	13	7.4	100.0	IPCA + 7,15%	Energia	1.55%	brAA+ (S&P)
Noite brasii fransinissora de Energia 3/A	NRTB21	3/13/2013	ICVIVI 470	13	7.4	100.0	IFCA + 7,13/6	Lileigia	1.55/6	DIAA+ (SQF)
CIA de Gás de São Paulo - Comgás	GASP23	9/15/2013	ICVM 400	5	3.7	269.3	IPCA + 5,10%	Energia	0.00%	Aa1 (br)
CIA de das de 3ao Fadio - Comgas	GASP33	9/13/2013	1CV1V1 400	7	5.6	142.5	IPCA + 5,57%	Lileigia	0.31%	Moody's
Autoban - Concessionária do Sistema Anhanguera - Bandeirantes S/A	ANHB15	10/15/2013	ICVM 400	5	4.5	450.0	IPCA + 4,88%	Transporte	(0.38)%	Aaa (br) Moody's
Odebrecht Transporte S/A	ODTR11	10/15/2013	ICVM 476	12	8.6	300.0	IPCA + 6,70%	Transporte	1.55%	A+ (bra) Fitch
	TEPE11					75.0				
Termelétrica Pernambuco III S/A	TEPE21	11/15/2013	ICVM 400	12	5.0	75.0	IPCA + 9,11%	Energia	2.75%	AA+ (bra)
remelectica remanistico in 3/A	TEPE31	11, 13, 2013	3 ICVIVI 400	0 12	5.0	75.0	IF CA + 3,11/6	Lileigia	2.73/0	Fitch
	TEPE41					75.0				
					Total	3,996.8				

Source: Anbima, Rating reports and Debentures Agreements Elaborated by COGTR/Seae/MF

<sup>(1)</sup> Infrastructure Bonds (also referred to as Law # 12,431 article 2 debênture) - Tax-exempt bond for resident natural persons. A ten-percentage point 15% company income tax rate (ten percentage-point reduction) for local companies. Funds raised must be used in infrastructure investments or in research, development and inovation-intensive economic production.

<sup>(2)</sup> In this presentation we consider duration (Macauley duration) as a measure of the sensitivity of the price (value of principal) of a infrastructure Bond expressed as a number of years. This indicator involving present value, yield, coupon and final maturity.

<sup>(3)</sup> Consumer Price Index - CPI (IPCA)



### Infrastructure Bonds: Law # 12,431/2011 - Project Bonds - (Article 2)1 - 2014

Issuer	Ticker	Emission Date	Offer type	Maturity (years)	Duration <sup>2</sup> (years)	Value (R\$ million)	Yield	Sector	Spread Over NTN-B	Rating (local)
Aeroportos Brasil Viracopos S.A.	VRCP11 VRCP21 VRCP31 VRCP41	1/15/2014	ICVM 476	12	7.4	75.0 75.0 75.0 75.0	IPCA + 8,79%	Transporte	2.27%	AA- (bra) Fitch
Vale S/A	VALE18 VALE28 VALE38 VALE48	2/10/2014	ICVM 400	7 10 12 15	5.5 7.1 8.1 8.8	600.0 150.0 100.0 150.0	IPCA + 6,46% IPCA + 6,57% IPCA + 6,71% IPCA + 6,78%	Transporte	(0.15)% (0.10)% 0.00% 0.00%	brAAA (S&P)
Concessionária do Aeroporto Internacional de Guarulhos S/A	AGRU11 AGRU21 AGRU31 AGRU41	2/15/2014	ICVM 476	11	6.0	75.0 75.0 75.0 75.0	IPCA + 7,86%	Transporte	1.40%	AA (bra) Fitch
Santo Antônio Energia S/A - 2ª	STEN13 STEN23	4/15/2014	ICVM 400	8 10	5.8 6.7	200.0 500.0	IPCA + 7,05% IPCA + 7,49%	Energia	0.85% 1.18%	AA+ (bra) Fitch
CPFL - Transmissão Piracicaba S/A	CPGE18	4/28/2014	ICVM 476	5	4.5	70.0	IPCA + 5,86%	Energia	(0.09)%	AA+ (bra) Fitch
Ferreira Gomes Energia S/A	FGEN13	6/15/2014	ICVM 400	14	7.9	210.9	IPCA + 6,47%	Energia	0.48%	AA+ (bra) Fitch
Transmissora Sul Brasileira de Energia S/A	TSBE12	9/15/2014	ICVM 476	14	8.2	77.6	IPCA + 6,80%	Energia	1.00%	AA+ (bra) Fitch
Concessionária de Rodovias do Oeste de São Paulo - Viaoeste	VOES25	9/15/2014	ICVM 476	5	4.4	150.0	IPCA + 5,67%	Transporte	0.00%	Aaa (br) Moody's
Geribatu - Santa Vitória do Palmar Holding	RDNT14	9/15/2014	ICVM 476	14	8.0	90.0	IPCA + 7,94%	Energia	1.92%	brAAA (S&P)
Rodonorte - Concessionária de Rodovias Integradas S/A	ANHB16	10/15/2014	ICVM 476	5	4.4	130.0	IPCA + 5,69%	Transporte	0.00	Aaa (br) Moody's
Autoban - Concessionária do Sistema Anhanguera-Bandeirantes S/A	AGRU12	10/15/2014	ICVM 400	5	4.4	545.0	IPCA + 5,43%	Transporte	-0.15%	AA+ (bra) Fitch
Concessionária do Aeroporto Internacional de Guarulhos	IVIA24	10/15/2014	ICVM 400	12	6.9	300.0	IPCA + 6,40%	Transporte	0.90%	AA+ (bra) Fitch
Intervias - Concessionária de Rodovias do Interior Paulista S/A	SVIT11	10/15/2014	ICVM 476	5	4.5	225.0	IPCA + 5,96%	Transporte	0.12%	Aa (br) Moody's



### Continuation - 2014

Issuer	Ticker	Emission Date	Offer type	Maturity (years)	Duration² (years)	Value (R\$ million)	Yield	Sector	Spread Over NTN-B	Rating (local)
Supervia-Concessionaria de Transporte Ferroviário S/A	SPVI12	11/15/2014	ICVM 476	12	6.04	300.0	IPCA + 7,50%	Transporte	1.85%	AA- (bra) Fitch
Renova Eólica Participações S/A	RNEP11 RNEP21	11/15/2014	ICVM 476	11	5.40 5.50	73.0 73.0	IPCA + 7,61% IPCA + 7,87%	Energia	1.40% 1.65%	AA- (bra) Fitch
Engie Brasil Energia S/A	TBLE15	12/15/2014	ICVM 476	10	7.09	165.0	IPCA + 6,30%	Energia	0.0%	AAA (bra) Fitch
Empresa de Energia Cachoeira Caldeirão S/A	CADR13	12/15/2014	ICVM 476	16	9.20	156.5	IPCA + 7,27%	Energia	1.40%	AA (bra) Fitch
Linhas de Taubaté Transmissora de Energia S/A	LTTE14	12/15/2014	ICVM 476	15	7.90	44.5	IPCA + 7,88%	Energia	1.50%	AA+ (bra) Fitch
Autopista Planalto Sul S/A	APPS12	12/15/2014	ICVM 476	11	7.50	100.0	IPCA + 8,17%	Transporte	1.70%	brAAA (S&P)
					Total	5,010.45				

Source: Anbima, Rating reports and Debentures Agreements Elaborated by COGTR/Seae/MF

- (1) Infrastructure Bonds (also referred to as Law # 12,431 article 2 debênture) Tax-exempt bond for resident natural persons. A ten-percentage point 15% company income tax rate (ten percentage-point reduction) for local companies. Funds raised must be used in infrastructure investments or in research, development and inovation-intensive economic production.
- (2) In this presentation we consider duration (Macauley duration) as a measure of the sensitivity of the price (value of principal) of a infrastructure Bond expressed as a number of years. This indicator involving present value, yield, coupon and final maturity.
- (3) Consumer Price Index CPI (IPCA)



# Infrastructure Bonds: Law # 12,431/2011 - Project Bonds - (Article 2)¹ - 2015

Issuer	Ticker	Emission Date	Offer type	Maturity (years)	Duration² (years)	Value (R\$ million)	Yield	Sector	Spread Over NTN-B	Rating (local)
MRS Logistica S/A	MRSL17 MRSL27	2/15/2015	ICVM 400	7 10	5.54 7.07	336.3 214.4	IPCA + 5,98% IPCA + 6,42%	Transporte	0.00% 0.35%	brAA+ (S&P)
Salus Infraestrutura Portuária S/A	SAIP11	3/15/2015	ICVM 400	10	5.48	320.9	IPCA + 6,79%	Transporte	0.50%	AA+sfi (br) Moody's
Rodovias Integradas do Oeste S/A	RVIO14	4/15/2015	ICVM 476	5	4.54	190.0	IPCA + 6,38%	Transporte	0.15%	Aa1 (br) Moody's
Alupar Investimentos S/A	APAR16	4/15/2015	ICVM 476	6	4.60	250.0	IPCA + 7,33%	Energia	0.90%	AA+ (bra) Fitch
VLI Multimodal S/A	VLIM11	6/15/2015	ICVM 476	5	4.38	232.4	IPCA + 6,88%	Transporte	0.30%	AA (bra) Fitch
Geradora Eólica Bons Ventos da Serra I S/A	GLIC11	6/15/2015	ICVM 476	12	7.35	10.3	IPCA + 9,43%	Transporte	3.00%	brBBB (S&P)
Ultrafertil S/A	ULFT11	6/15/2015	ICVM 476	12	6.40	115.0	IPCA + 9,06%	Transporte	1.50%	AA (bra) Fitch
CIA de Saneamento do Tocantins - Saneatins	SNTI13 SNTI23	6/26/2015	ICVM 476	7	4.40	50.0 140.0	IPCA + 10,33% IPCA + 10,33%	Saneamento	3.00% 3.00%	Aa2 (br) Moody's
Concessionária Rodovia dos Lagos S/A	RDLA12	7/15/2015	ICVM 476	5	4.29	150.0	IPCA + 7,34%	Transporte	0.14%	Aa2 (br) Moody's
Ventos de São Tome Holding S/A	TOME12	7/15/2015	ICVM 476	12	6.30	89.0	IPCA + 8,86%	Energia	1.70%	AA (bra) Fitch
Vale S/A	VALE19 VALE29	8/15/2015	ICVM 400	5 7	4.37 5.74	800.0 550.0	IPCA + 6,62% IPCA + 6,63%	Transporte	0.50% 0.50%	A (bra) Fitch
Chapada do Piauí I Holding S/A	CHPA11	8/15/2015	ICVM 476	14	7.90	100.0	IPCA + 9,22%	Energia	1.75%	brAA (S&P)
EDP Energias do Brasil S/A	ENBR24 ENBR34	9/15/2015	ICVM 400	6 9	4.10 5.90	179.9 48.1	IPCA + 8,32% IPCA + 8,26%	Energia	1.00% 1.00%	Aa3 (br) Moody's
Ventos de São Tito Holding S/A	VNTT11	9/15/2015	ICVM 476	13	5.50	111.0	IPCA + 9,24%	Energia	1.70%	AA (bra) Fitch
NC Energia S/A	NCEN11	10/1/2015	ICVM 476	10	5.70	31.6	IPCA + 7,89%	Energia	0.60%	Aa1 (br) Moody's
Centrais Eólicas Caetité S/A	CAET12	10/15/2015	ICVM 476	13	6.20	33.5	IPCA + 9,31%	Energia	1.80%	AA- (bra) Fitch
Copel Telecomunicações S/A	CTEL11	10/30/2015	ICVM 476	9	6.00	160.0	IPCA + 7,96%	Telecomunicações	0.60%	AA+ (bra) Fitch



### Continuation - 2015

Issuer	Ticker	Emission Date	Offer type	Maturity (years)	Duration² (years)	Value (R\$ million)	Yield	Sector	Spread Over NTN-B	Rating (local)
AES Tietê S/A	TIET34	12/15/2015	ICVM 400	5	4.20	301.8	IPCA + 8,43%	Energia	0.02	Macdy's
	GASP14			5	4.36	269.6	IPCA + 7,14%		(0.30)%	
CIA de Gás de São Paulo - Comgás	GASP24	12/15/2015	ICVM 400	7	5.35	242.4	IPCA + 7,48%	Energia	0.00%	AA+ (bra) Fitch
	GASP34			10	6.77	79.9	IPCA + 7,36%		0.00%	11001
					Total	5,006.1				

Source: Anbima, Rating reports and Debentures Agreements Elaborated by COGTR/Seae/MF

- (1) Infrastructure Bonds (also referred to as Law 12,431 article 2 debênture) Tax-exempt bond for resident natural persons. A ten-percentage point 15% company income tax rate (ten percentage-point reduction) for local companies. Funds raised must be used in infrastructure investments or in research, development and inovation-intensive economic production.
- (2) In this presentation we consider duration (Macauley duration) as a measure of the sensitivity of the price (value of principal) of a infrastructure Bond expressed as a number of years. This indicator involving present value, yield, coupon and final maturity.
- (3) Consumer Price Index CPI (IPCA)



# Infrastructure Bonds: Law # 12,431/2011 - Project Bonds - (Article 2)¹ - 2016

Issuer	Ticker	Emission Date	Offer type	Maturity (years)	Duration <sup>2</sup> (years)	Value (R\$ million)	Yield	Sector	Spread Over NTN-B	Rating (local)
Voltalia S. M. do Gostoso Participações S/A	VTLA11	3/8/2016	ICVM 476	13	5.50	57.0	IPCA + 8,19%	Energia	2.00%	AA (bra) Fitch
EDP Energias do Brasil S/A	ENBR15	3/22/2016	ICVM 476	6	4.50	250.0	IPCA + 8,34%	Energia	1.70%	A2 (br) Moody's
Algar Telecom S/A	ALGA15	5/15/2016	ICVM 476	6	4.55	210.0	IPCA + 7,73%	Telecomunicações	1.40%	brAA- (S&P)
TP Norte Energia S/A	TPNO12	5/15/2016	ICVM 476	13	7.60	180.0	IPCA + 7,58%	Energia	1.50%	AAA (bra) Fitch
Autopista Fernão Dias S/A	APFD14	5/15/2016	ICVM 476	10	7.16	65.0	IPCA + 7,53%	Transporte	1.70%	AAA (bra) Fitch
Eólica Serra das Vacas Holding S/A	EOVC11 EOVC21	6/15/2016	ICVM 476	12 14	5.32 7.74	23.0 45.0	IPCA + 8,37% IPCA + 8,58%	Energia	0.02 2.50%	AA+ (bra) Fitch
Engie Brasil Energia S/A	TBLE16 TBLE26	7/15/2016	ICVM 476	7 10	5.00 5.00	246.6 353.4	IPCA + 6,26% IPCA + 6,25%	Energia	0.08% 0.00	AA+ (bra) Fitch
CTEEP-CIA Energia Paulista S/A	CTEE14	7/15/2016	ICVM 476	5	4.40	148.3	IPCA + 6,04%	Energia	(0.10)%	AA+ (bra) Fitch
VLI Operações Portuárias S/A	VLIO11	8/15/2016	ICVM 476	5	4.40	175.0	IPCA + 6,05%	Transporte	0.00	AA+ (Dra)
Companhia Energética do Maranhão - Cemar	CEMA17 CEMA27	10/15/2016	ICVM 400	5 7	4.48 5.96	155.0 115.0	IPCA + 5,48% IPCA + 5,54%	Energia	(0.35)% (0.25)%	brAA- (S&P)
CPFL - Geração de Energia S/A	CPGE19	10/17/2016	ICVM 476	5	4.48	50.0	IPCA + 5,48%	Energia	(0.40)%	N/D
Coelba - Estado da Bahia	CEEB29	10/15/2016	ICVM 476	5	4.20	100.0	IPCA + 6,75%	Energia	0.40%	AA- (bra) Fitch
TCP-Terminal de Contêineres de Paranaguá S/A	TCPA31	10/15/2016	ICVM 400	6	4.60	428.1	IPCA + 7,82%	Transporte	1.80%	AA- (bra) Fitch
Rodonorte - Concessionária de Rodovias Integradas S/A	RDNT15	11/15/2016	ICVM 476	5	4.37	100.0	IPCA + 6,06%	Transporte	N/D	brAA- (S&P)
Conc. de Rodovias do Oeste de São Paulo - Viaoeste	VOES16	11/15/2016	ICVM 476	5	4.33	270.0	IPCA + 6,3%	Transporte	N/D	Aa1 (br) Moody's
AES Tietê S/A	TIET15	11/15/2016	ICVM 476	7	5.80	180.0	IPCA + 6,54%	Energia	0.25%	AA+ (bra) Fitch



### Continuation - 2016

Issuer	Ticker	Emission Date	Offer type	Maturity (years)	Duration² (years)	Value (R\$ million)	Yield	Sector	Spread Over NTN-B	Rating (local)
Celpa - Estado do Para	CLPP13	12/15/2016	ICVM 400	5	4.38	199.1	IPCA + 6,70%	Energia	0.40%	A+ (bra) Fitch
Ceipa - Estado do Fara	CLPP23	12/13/2010	1CV1V1 400	7	5.76	100.9	IPCA + 6,87%	Lileigia	0.65%	AT (DIA) FICCII
Windepar Holding S/A	WDPR11	12/15/2016	ICVM 476	12	6.90	67.5	IPCA + 7,63%	Energia	1.40%	AA+ (bra) Fitch
Marechal Rondon Energia S/A	MRHL12	12/15/2016	ICVM 476	9	6.40	15.0	IPCA + 8,00%	Energia	1.71%	N/D
CIA de Gás de São Paulo - Comgás	GASP15	12/15/2016	ICVM 400	7	5.90	675.0	IPCA + 5,87%	Energia	(0.50)%	brBB (S&P)
Calango 6 Energia Renovável S/A	CLNG11	12/27/2016	ICVM 476	12	6.48	43.5	IPCA + 8,73%	Energia	2.50%	A+ (bra) Fitch
TSLE-Sul Litorânea Energia S/A	TSLE11	12/15/2016	ICVM 476	14	7.10	150.0	IPCA + 7,57%	Energia	1.40%	AA+ (bra) Fitch
					Total	4,402.29				

Source: Anbima, Rating reports and Debentures Agreements Elaborated by COGTR/Seae/MF

- (1) Infrastructure Bonds (also referred to as Law 12,431 article 2 debênture) Tax-exempt bond for resident natural persons. A ten-percentage point 15% company income tax rate (ten percentage-point reduction) for local companies. Funds raised must be used in infrastructure investments or in research, development and inovation-intensive economic production.
- (2) In this presentation we consider duration (Macauley duration) as a measure of the sensitivity of the price (value of principal) of a infrastructure Bond expressed as a number of years. This indicator involving present value, yield, coupon and final maturity.
- (3) Consumer Price Index CPI (IPCA)



### Infrastructure Bonds: Law # 12,431/2011 - Project Bonds - (Article 2)1 - 2017

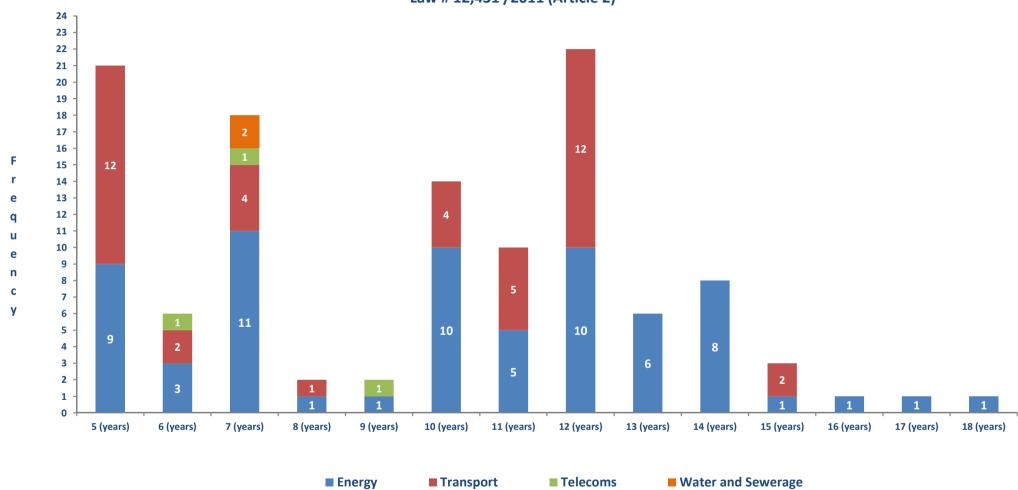
Issuer	Ticker	Emission Date	Offer type	Maturity (years)	Duration <sup>2</sup> (years)	Value (R\$ million)	Yield	Sector	Spread Over NTN-B	Rating (local)
Baraúnas II energética S/A	BAUR11	1/15/2017	ICVM 476	10	4.11	8.8	IPCA + 7,96%	Energia	2.00%	N/D
Banda de Couro Energética S/A	BNDC11	1/15/2017	ICVM 476	10	4.11	14.5	IPCA + 7,96%	Energia	2.00%	N/D
Paranaiba Energia S/A	PRTE12	1/15/2017	ICVM 476	11	5.26	120.0	IPCA + 6,90%	Energia	1.50%	A+ (bra) Fitch
Extremoz Transmissora Nordeste - ETN S/A	EXTZ11	1/15/2017	ICVM 476	12	7.58	168.0	IPCA + 7,03%	Energia	1.80%	AA (bra) Fitch
CIA Energética de Pernambuco	CEPE27	1/15/2017	ICVM 476	5	4.31	90.0	IPCA + 6,18%	Energia	0.01	AA (bra) Fitch
Rio Grande Energia S/A	RIGE18	2/15/2017	ICVM 476	7	5.54	130.0	IPCA + 5,35%	Energia	0.00	AAA (bra) Fitch
CIA Piratininga de Força e Luz	CPFP18	2/15/2017	ICVM 476	7	5.55	60.0	IPCA + 5,29%	Energia	(0.10)%	AA (bra) Fitch
CTEEP-CIA Energia Paulista S/A	CTEE15	2/15/2017	ICVM 400	7	5.90	300.0	IPCA + 5,04%	Energia	(0.24)%	AAA (bra) Fitch
Algar Telecom S/A	ALGA26	3/15/2017	ICVM 400	7	5.68	282.0	IPCA + 6,87%	Telecomunicações	1.50%	AA- (bra) Fitch
Potami Energia S/A	PTMI11	3/15/2017	ICVM 476	10	4.33	42.4	IPCA + 7,38%	Energia	2.00%	AA (bra) Fitch
Ventos de São Clemente Holding S/A	VSCL11	4/15/2017	ICVM 476	14	6.40	180.0	IPCA + 8,00%	Energia	2.56%	AA (bra) Fitch
Ventos de São Jorge Holding S/A	VSJH11	5/5/2017	ICVM 476	11	6.84	45.0	IPCA + 9,00%	Energia	2.70%	N/D
Itarema Geração de Energia S/A	ITGE13	5/15/2017	ICVM 476	12	5.98	111.8	IPCA + 7,81%	Energia	0.02	AA (bra) Fitch
Ventos de São Vicente Energias Renováveis S/A	VTSS11	6/15/2017	ICVM 476	7	N/D	100.0	IPCA + 5,47%	Energia	N/D	N/D
					Total	1,652.4				

Source: Anbima, Rating reports and Debentures Agreements Elaborated by COGTR/Seae/MF

- (1) Infrastructure Bonds (also referred to as Law 12,431 article 2 debênture) Tax-exempt bond for resident natural persons. A ten-percentage point 15% company income tax rate (ten percentage-point reduction) for local companies. Funds raised must be used in infrastructure investments or in research, development and inovation-intensive economic production.
- (2) In this presentation we consider duration (Macauley duration) as a measure of the sensitivity of the price (value of principal) of a infrastructure Bond expressed as a number of years. This indicator involving present value, yield, coupon and final maturity.
- (3) Consumer Prince Index CPI (IPCA)



Maturity - Infrastructure Debentures by Issue Series (in years) - 2012 to 2017 Law # 12,431 /2011 (Article 2)



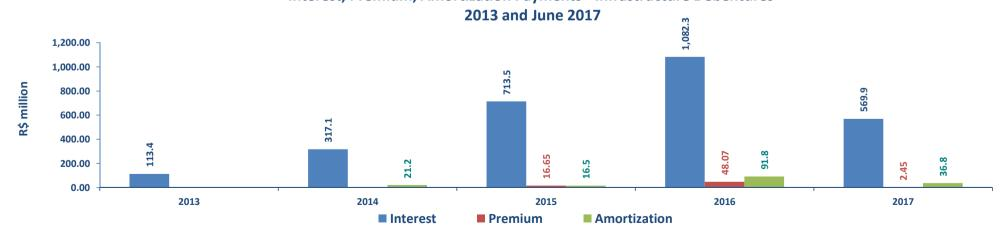
Source: Source : Scripture of the Debentures Elaborated by COGTR/Seae/MF







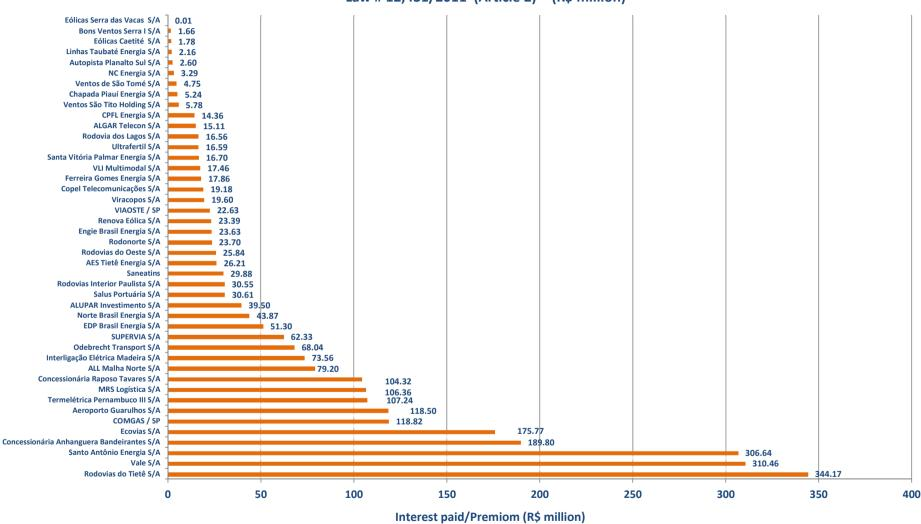




Source: Anbima Elaborated by COGTR/Seae/MF



### Flow Payments (Interest and Premium) - Infrastructure Debentures between January/2013 and June/2017 Law # 12,431/2011 (Article 2) - (R\$ million)



Source: Anbima

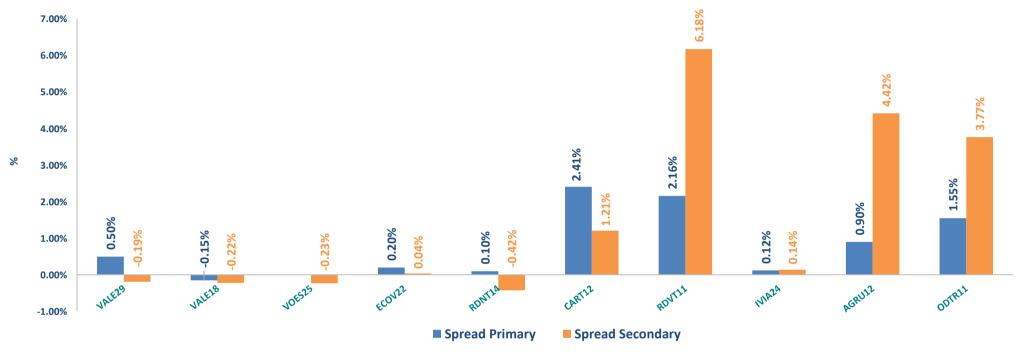
**Ticker** 

Elaborated by COGTR/Seae/MF



### Infrastructure Debenture Spread Comparison - Primary<sup>1</sup> Market vs. Secondary<sup>2</sup> Market

Criterion applied to graph - ten (10) top traded assets per month by volume - Infrastructure Debenture - Article 2 of Law # 12,431/2011



Rating: (AAA) VALE29, VALE18, VOES25, ECOV22, RDNT14 (AA+) CART12 (AA) RDVT11, IVIA24, AGRU12 (A+) ODTR11

Source: Anbima and Cetip Elaborated by COGTR/Seae/MF

- (1) Bookbuilding final intrest rate defined.
- (2) Rate observed in Secondary Market considers average premium over NTN-b duration equivalent of negotiations held may 2 through 31, 2017.



### Secondary Market - Quantity and Volume of Debentures Traded - June 2017 Infrastructure Debentures - Law # 12,431/2011 (Article 2) 15 most actively traded





Source : Anbima and Cetip Elaborated by COGTR/Seae/MF

Note: Includes Intra-group and Extra-group transations (Without Leasing).

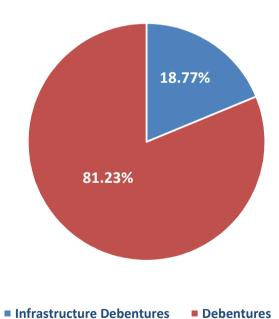


### **Debentures Secondary Market - Trading Volume and Turnover**

R\$ million

			Tradin	g Volume¹			
		Debentures		Infrastructure	Debentures-La	aw # 12,431/11²	Total Trading
Period	Trading Volume	Market Volume	Turnover	Trading Volume	Market Volume <sup>3</sup>	Turnover	Volumes
2015/06	5,480.0	259,766.2	2.11%	347.5	12,077.3	2.88%	5,827.5
2015/07	2,406.2	229,030.8	1.05%	394.4	12,481.8	3.16%	2,800.6
2015/08	2,303.0	233,686.8	0.99%	308.7	12,241.8	2.52%	2,611.7
2015/09	4,026.0	231,080.0	1.74%	390.4	13,928.6	2.80%	4,416.4
2015/10	1,900.8	230,792.9	0.82%	416.1	14,379.4	2.89%	2,316.9
2015/11	3,308.7	230,510.2	1.44%	388.4	14,767.4	2.63%	3,697.1
2015/12	5,373.2	234,677.2	2.29%	582.5	15,611.9	3.73%	5,955.7
2016/01	2,188.1	229,072.1	0.96%	471.0	15,915.2	2.96%	2,659.2
2016/02	2,098.4	233,591.0	0.90%	696.7	15,668.4	4.45%	2,795.1
2016/03	2,382.4	231,593.0	1.03%	572.6	17,091.6	3.35%	2,955.0
2016/04	1,925.6	226,327.9	0.85%	560.9	17,338.4	3.23%	2,486.5
2016/05	2,091.8	225,773.6	0.93%	638.8	16,918.6	3.78%	2,730.6
2016/06	4,684.3	217,774.1	2.15%	634.3	17,255.7	3.68%	5,318.6
2016/07	1,454.2	220,812.8	0.66%	869.7	17,794.0	4.89%	2,323.9
2016/08	1,137.1	223,462.4	0.51%	591.3	17,842.5	3.31%	1,728.4
2016/09	1,228.9	223,224.8	0.55%	482.0	18,834.6	2.56%	1,710.9
2016/10	1,417.9	220,376.3	0.64%	538.4	18,522.0	2.91%	1,956.3
2016/11	1,920.4	220,753.0	0.87%	536.2	19,688.5	2.72%	2,456.6
2016/12	2,516.3	223,287.8	1.13%	654.7	20,911.9	3.13%	3,171.0
2017/01	2,525.2	221,887.2	1.14%	735.7	21,252.2	3.46%	3,260.9
2017/02	1,675.2	221,744.7	0.76%	602.3	21,466.7	2.81%	2,277.5
2017/03	1,548.7	253,831.3	0.61%	786.7	22,184.6	3.55%	2,335.4
2017/04	3,175.1	219,198.1	1.45%	741.3	22,612.3	3.28%	3,916.4
2017/05	1,725.7	221,776.1	0.78%	841.3	22,938.2	3.67%	2,567.0
2017/06	1,584.9	220,265.9	0.72%	566.1	23,137.9	2.45%	2,151.0

Trading Volume
June/2015 to June/2017

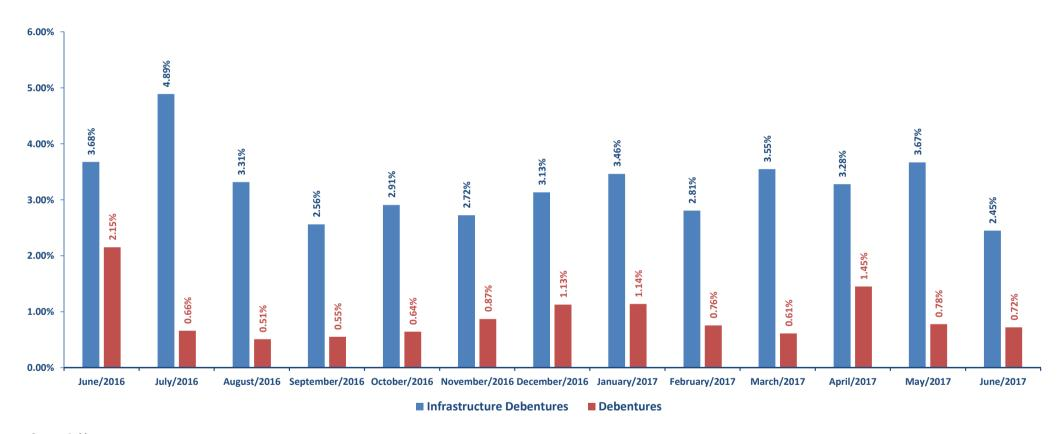


Source: Anbima Elaborated by COGTR/Seae/MF

<sup>(1)</sup> Type of transation (Intra-group and Estra-group): The intra-group transations are negotiated between institutions belonging to the same financial conglomerate and extra-group transations are negotiated between participants of different conglomerates and among participants with clients who are not part of the ANBIMA REUNE system. Leasing debentures are not considered. (2) Financial trading Volume of infrastructure debentures. (3) Finacial stock of infrastructure debentures.



# Secondary Market - Trading Volume<sup>1</sup> Infrastructure Debentures Vs. Debentures Comparative Turnover (Trading Volume<sup>2</sup>/Market Volume<sup>3</sup>)



Source: Anbima

Elaborated by COGTR/Seae/MF

### Note:

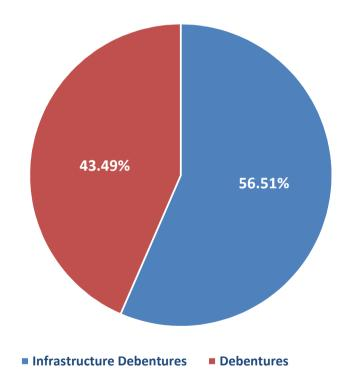
(1) Type of transation (Intra-group and Estra-group): The intra-group transations are negotiated between institutions belonging to the same financial conglomerate and extra-group transations are negotiated between participants of different conglomerates and among participants with clients who are not part of the ANBIMA REUNE system. Leasing debentures are not considered. (2) Financial trading Volume of infrastructure debentures. (3) Finacial stock of infrastructure debentures.



### **Infrastructure Debentures Secondary Market - Share of Trades**

	Shar	re of Trades <sup>1</sup>	
Period	Debentures	Infrastructure debentures-Law # 12,431/11²	Share Total of Trades
	Share of Trades	Share of Trades	irades
2015/06	1,475	3,311	4,786
2015/07	1,076	3,110	4,186
2015/08	1,157	2,785	3,942
2015/09	1,473	2,716	4,189
2015/10	1,526	2,894	4,420
2015/11	1,218	3,317	4,535
2015/12	1,475	3,716	5,191
2016/01	1,076	3,104	4,180
2016/02	1,157	3,947	5,104
2016/03	1,827	4,500	6,327
2016/04	1,656	4,167	5,823
2016/05	1,601	4,711	6,312
2016/06	1,656	5,886	7,542
2016/07	1,882	5,060	6,942
2016/08	2,466	4,874	7,340
2016/09	1,881	4,163	6,044
2016/10	3,874	4,616	8,490
2016/11	3,889	5,094	8,983
2016/12	6,860	4,378	11,238
2017/01	7,051	4,838	11,889
2017/02	6,555	3,907	10,462
2017/03	7,519	5,223	12,742
2017/04	6,524	4,497	11,021
2017/05	7,915	5,450	13,365
2017/06	5,997	4,705	10,702

Share of Trades
June/2015 to June/2017



Source: Anbima

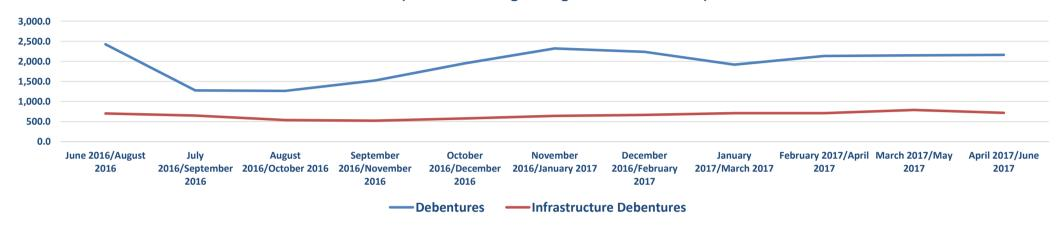
Elaborated by COGTR/Seae/MF

### Note:

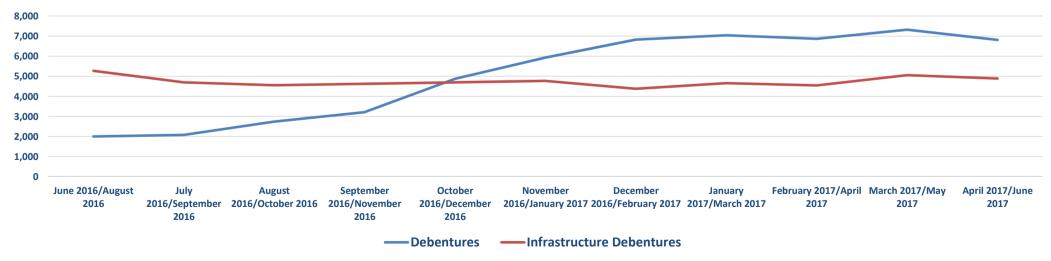
(1) Type of transation (Intra-group and Estra-group): The intra-group transations are negotiated between institutions belonging to the same financial conglomerate and extra-group transations are negotiated between participants of different conglomerates and among participants with clients who are not part of the ANBIMA REUNE system. Leasing debentures are not considered. (2) Share of trades: infrastructure debentures.



# Volume of Debentures Traded - Secondary Market (Volume - Rolling Average in Last 03 Months)



# Number of Debentures Traded - Secondary Market (Quantity - Rolling Average in Last (3) Months)



Source: Anbima

Elaborated by COGTR/Seae/MF



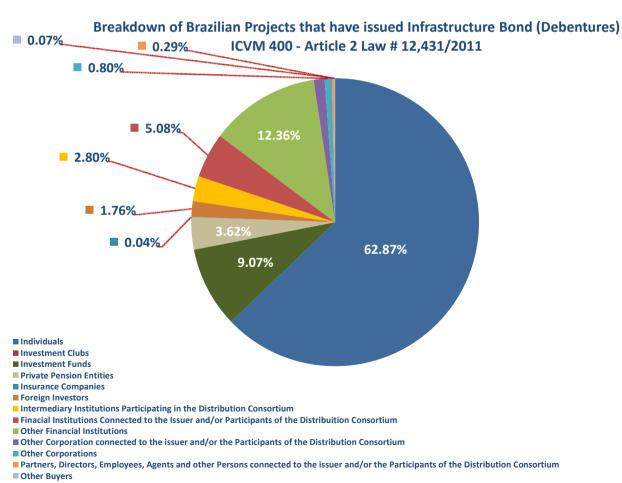
### Breakdown by Type of Investor - ICVM 400 - Article 2 Law # 12,431/2011



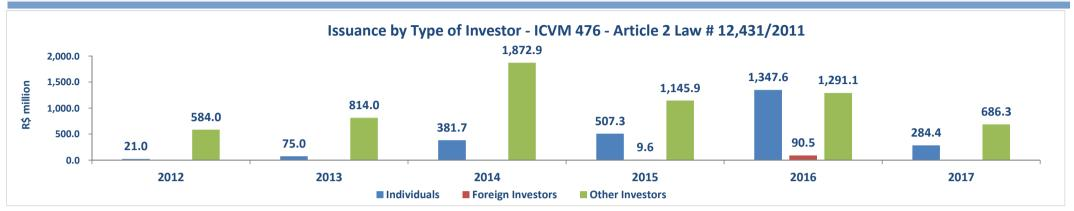
Summary: Infrastructure Debentures - Portfolio Allocation (%) ICVM 400 - Article 2 Law # 12,431/2011

Investor	%	R\$ million
Individuals	62.87%	7,340.88
Investment Clubs	0.00%	0.40
Investment Funds	9.07%	1,059.00
<b>Private Pension Entities</b>	3.62%	422.90
Insurance Companies	0.04%	4.68
Foreign Investors	1.76%	205.67
Intermediary Institutions Participating in the Distribution	2.80%	327.53
Finacial Institutions Connected to the Issuer and/or Participants of the Distribuition Consortium	5.08%	592.79
Other Financial Institutions	12.36%	1,443.75
Other Corporation connected to the issuer and/or the Participants of the Distribution Consortium	1.23%	143.18
Other Corporations	0.80%	93.90
Partners, Directors, Employees, Agents and other Persons connected to the issuer and/or the Participants of the Distribution Consortium	0.29%	34.13
Other Buyers	0.07%	8.16
Total	100.00%	11,676.99

Source : Anbima, Leading Banks and closing announcement Elaborated by COGTR/Seae/MF





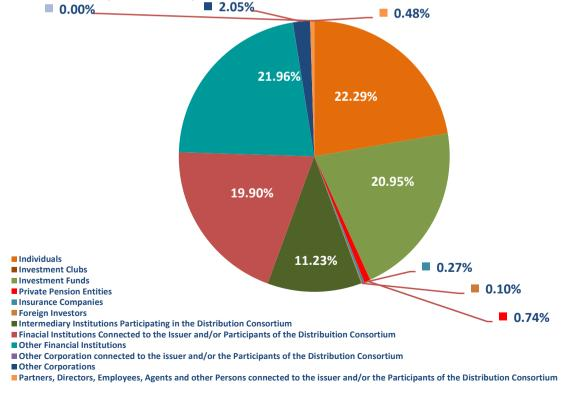


Summary: Infrastructure Debentures - Portfolio Allocation ICVM 476 - Article 2 Law # 12,431/11

Investor	%	R\$ million
Individuals	22.29%	2,119.97
Investment Clubs	0.00%	0.00
Investment Funds	20.95%	1,992.16
Private Pension Entities	0.74%	70.38
Insurance Companies	0.27%	26.01
Foreign Investors	0.10%	9.61
Intermediary Institutions		
Participating in the Distribution	11.23%	1,068.51
Consortium		
Finacial Institutions Connected to		
the Issuer and/or Participants of the	19.90%	1,893.00
Distribuition Consortium		•
Other Proceedings to the	24 2524	
Other Financial Institutions	21.96%	2,088.34
Other Corporation connected to the		
issuer and/or the Participants of the Distribution Consortium	0.02%	2.00
		407.00
Other Corporations	2.05%	195.00
Partners, Directors, Employees,		
Agents and other Persons		
connected to the issuer and/or the	0.48%	46.04
Participants of the Distribution		
Consortium		
Other Buyers	0.00%	0.00
Total	100.00%	9,511.02

Source : Anbima, Leading Banks and closing announcement Elaborated by COGTR/Seae/MF

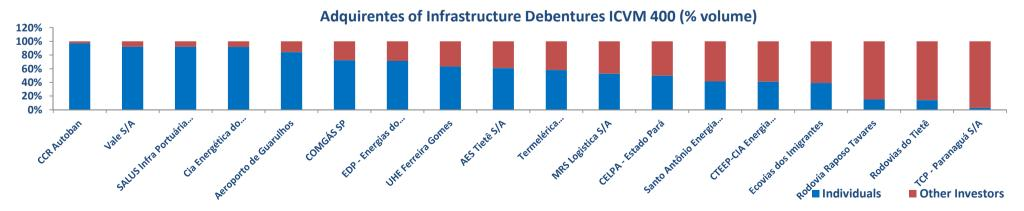






# Demand for Individuals - Article 2 of Law # 12,431/2011 Infrastructure Debentures - Only Issuance ICVM 400 (% of volume issued)

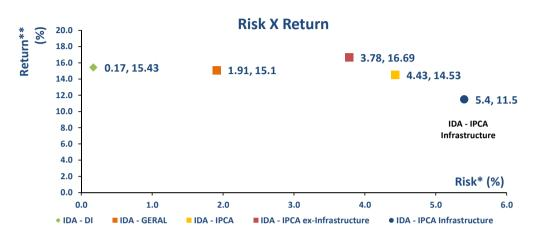
Adquirentes	Individuals	Other Investors	Total Investors
CCR Autoban	97.25%	2.75%	100%
Vale S/A	92.20%	7.80%	100%
SALUS Infra Portuária S/A	91.99%	8.01%	100%
Cia Energética do Maranhão	91.85%	8.15%	100%
Aeroporto de Guarulhos	84.37%	15.63%	100%
COMGÁS SP	72.33%	27.67%	100%
EDP - Energias do Brasil S/A	71.42%	28.58%	100%
UHE Ferreira Gomes	63.26%	36.74%	100%
AES Tietê S/A	61.00%	39.00%	100%
Termelérica Pernambuco	58.05%	41.95%	100%
MRS Logistica S/A	52.84%	47.16%	100%
CELPA - Estado Pará	50.00%	50.00%	100%
Santo Antônio Energia S/A	41.38%	58.62%	100%
CTEEP-CIA Energia Paulista S/A	41.00%	59.00%	100%
Ecovias dos Imigrantes	39.07%	60.93%	100%
Rodovia Raposo Tavares	15.13%	84.87%	100%
Rodovias do Tietê	14.03%	85.97%	100%
TCP - Paranaguá S/A	2.88%	97.12%	100%

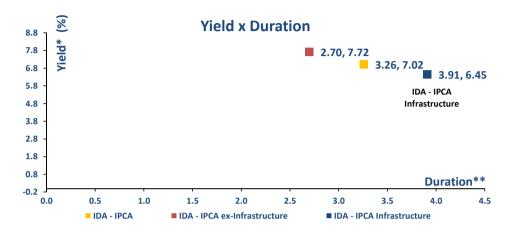


Source: Anbima Elaborated by COGTR/Seae/MF

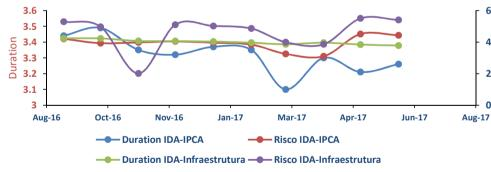


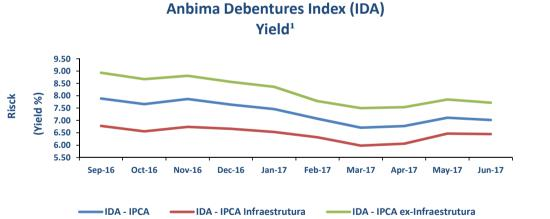
### **Anbima Debentures Index (IDA)**





# Historic Evolution - Duration x Risk IDA - IPCA / IDA - IPCA Infrastructure





Source: Annima

Elaborated by COGTR/Seae/MF

- \* Annualized volatility of daily returns for the last twelve months
- \*\* 12-month cumulative return
- \*\*\* Weighted average of the index component fees for their respective holdings in the indices
- \*\*\*\* Duration of macaulay expressed in years (252 d.u.)
- \*\*\*\*\* (1) Gross income tax data

### Note:

Analysis based on Anbima IDA Debentures, composed of a family of indexes representing market price trends for a debenture portfolio. It is divided into two sub-indexes according to the respective securities indexers - DI (Interbank Deposits and IPCA - Consumer Price Index).



### Approved Projects up to February 2017 - Article 2 Law # 12,431/2011

(Includes projects having or not having issued infrastructure Debentures)

Sectors			Investme	ents million			Total CAPEX	Total Imvestments BRL
Sectors	2012	2013	2014	2015	2016	2017	Issued	million
Ministry of Transportation	5,550.6	13,353.7	20,613.9	40,116.5	11,245.8	0.0	53,464.4	90,880.4
Toll Road	4,078.2	9,703.3	6,480.9	25,949.3	5,817.7	0.0	21,983.7	52,029.4
Railways	1,472.4	3,650.4	2,693.2	11,796.9	0.0	0.0	19,613.0	19,613.0
Airports	0.0	0.0	8,887.9	143.4	5,000.0	0.0	8,887.9	14,031.3
Ports	0.0	0.0	2,551.9	2,226.8	428.1	0.0	2,979.9	5,206.7
Ministry of Mines and Energy	44,746.5	41,259.0	43,494.7	72,355.0	12,743.6	6,044.0	82,582.9	220,642.8
<b>Electric Power Transmission Line</b>	1,329.6	3,753.9	592.0	449.2	802.7	1,001.2	5,749.8	7,928.5
Hydroeletric Power Plants	42,973.4	19,028.6	3,740.5	47,166.7	1,353.9	0.0	60,619.5	114,263.1
Thermoelectric	0.0	4,123.9	1,111.1	5,075.5	3,246.3	0.0	2,387.9	13,556.7
Small Hydro	0.0	125.5	68.5	877.1	587.6	0.0	258.3	1,658.6
Gas	0.0	2,033.5	0.0	2,209.4	0.0	0.0	4,243.0	4,243.0
Wind Farms	443.6	5,193.7	7,982.5	11,577.1	6,383.1	3,030.9	8,954.4	34,611.0
Pipelines	0.0	7,000.0	0.0	0.0	0.0	0.0	0.0	7,000.0
Oil	0.0	0.0	30,000.0	5,000.0	0.0	0.0	0.0	35,000.0
Distribution	0.0	0.0	0.0	0.0	370.0	0.0	370.0	370.0
Energy Photovoltaics	0.0	0.0	0.0	0.0	0.0	2,012.0	0.0	2,012.0
Ministry of Science, Technology, Inovation and Comunications	0.0	800.0	1,605.0	2,882.1	2,147.6	1,733.0	6,762.7	9,167.7
Telecomunication	0.0	800.0	1,605.0	2,882.1	2,147.6	1,733.0	6,762.7	9,167.7
Ministry of Cities	0.0	0.0	0.0	18,288.3	4,864.8	0.0	288.1	23,153.1
Water and Sewerage	0.0	0.0	0.0	406.0	125.8	0.0	288.1	531.7
Urban Mobility	0.0	0.0	0.0	17,882.4	4,739.0	0.0	0.0	22,621.4
Total	50,297.1	55,412.7	65,713.5	133,641.9	31,001.7	7,777.0	143,098.1	343,844.0

Source: Ministerial Orders issued and Linked Entities Elaborated by COGTR/Seae/MF



### Approved Projects up to February 2017 - Article 2 Law # 12,431/2011

(Includes projects having or not having issued infrastructure Debentures)

			Approve	d Projects			Quantity Portarias	Total Approved	
Sectors	2012	2013	2014	2015	2016	2017	with Issuance of Debentures	Projects <sup>1</sup>	
Ministry of Transportation	3	6	11	15	12	3	27	50	
Toll Road	2	5	5	12	6	2	17	32	
Railways	1	1	2	1	4	0	5	9	
Airports	0	0	2	1	1	0	2	4	
Ports	0	0	2	1	1	1	3	5	
Ministry of Mines and Energy	12	74	91	160	98	71	144	506	
Electric Power Transmission Line	3	9	2	4	9	17	21	44	
Hydroeletric Power Plants	4	2	5	12	5	3	17	31	
Thermoelectric	0	5	1	3	2	0	2	11	
Small Hydro	0	1	1	8	6	0	4	16	
Piped Gas	0	1	0	1	0	0	2	2	
Wind Farms	5	55	81	131	74	27	96	373	
Pipelines	0	1	0	0	0	0	0	1	
Oil	0	0	1	1	0	0	0	2	
Distribution	0	0	0	0	2	8	2	10	
<b>Energy Photovoltaics</b>	0	0	0	0	0	16	0	16	
Ministry of Science, Technology, Inovation and Comunications	0	1	2	1	1	1	3	6	
Telecomunication	0	1	2	1	1	1	3	6	
Ministry of Cities	0	0	0	5	4	1	1	10	
Water and Sewerage	0	0	0	2	3	1	1	6	
Urban Mobility	0	0	0	3	1	0	0	4	
Total	15	81	104	181	115	76	175	572	

**Source: Ministerial Orders issued and Linked Entities** 

Elaborated by COGTR/Seae/MF

Note: (1) Issued Administrative Rules: 576

Canceled and Revised Administrativa Rules: 04;

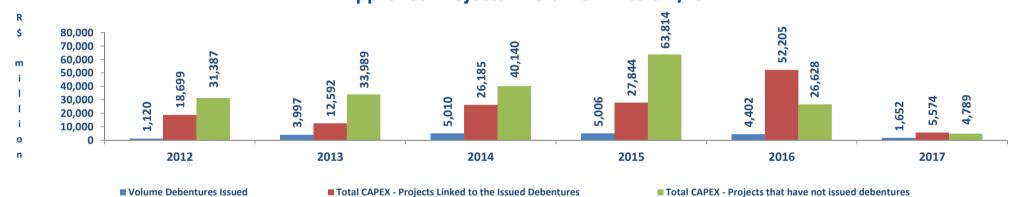
**Current Administrative Rules: 572** 



# Summary Table - Volume issued of infrastructure debentures - Law # 12,431 / 2011 (Article 2) / CAPEX linked to the issued debentures / Projects that have not issued debentures

Status of Projects		Investment Total					
	2012	2013	2014	2015	2016	2017	(R\$ million)
Volume debentures issued	1,120.00	3,996.80	5,010.45	5,006.08	4,402.29	1,652.44	21,188.06
Total CAPEX - Projects Linked to the issued Debentures	18,699.36	12,591.59	26,184.69	27,843.51	52,204.73	5,574.26	143,098.14
Total CAPEX - Projects that have not issued Debentures	31,386.88	33,988.70	40,139.95	63,814.25	26,627.50	4,788.60	200,745.88

# **Approved Projects - Volume Emission / CAPEX**



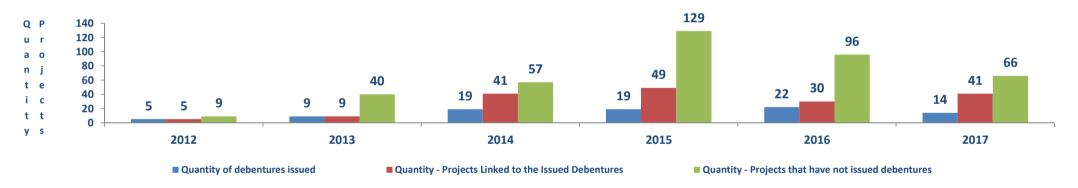
Source: Ministerial Orders issued and Linked Entities Elaborated by COGTR/Seae/MF



Summary Table - Quantity issued of infrastructure debentures - Law # 12,431 / 2011 (Article 2) / Quantity of projects linked to the issued debentures /Quantity of projects that have not issued debentures

Status of Projects		Quantity of issued debentures and approved projects						
	2012	2013	2014	2015	2016	2017	Quantity	
Quantity of Debentures Issued	5	9	19	19	22	14	88	
Quantity - Projects Linked to the Issued Debentures	5	9	41	49	30	41	175	
Quantity - Projects that have not issued Debentures	9	40	57	129	96	66	397	

# **Approved Projects - Quantity Emission / Quantity Waiting Emission**



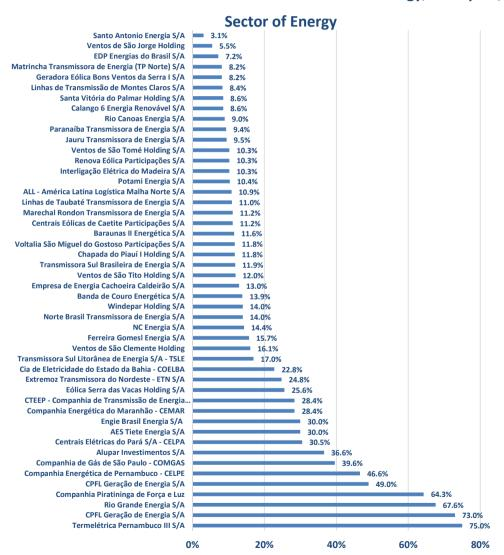
Source: Ministerial Orders issued and Linked Entities Elaborated by COGTR/Seae/MF

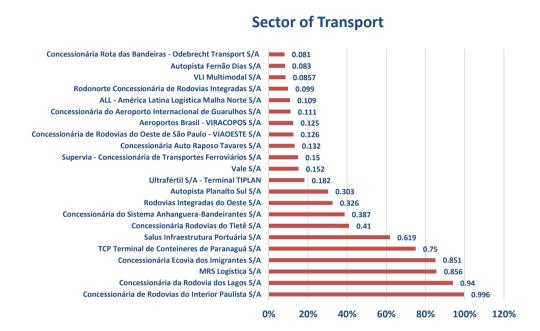
### Note:

The difference between the amount of debentures issued and the number of Administrative Rules issued and Projects related to the debentures issued, is due to having more than one ordinance and project linked to a single debenture - example: Ventos de São Tomé Holding S / A (TOME12). We had 01 debenture issued for 07 (seven) Administrative Rules, therefore, 07 (seven) authorized projects.

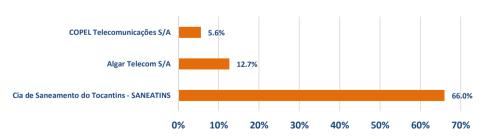


Infrastructure Incentive Debentures Art. 2º Law nº 12.431 / 2011
Participation of Debentures in the Financial Needs of Projects
Sectors of Energy, Transport, Water and Sewerage and Telecoms









Fonte: Source: Prospectuses and Deeds of issuance of debentures, rating reports, concession contracts and Coordinating Banks Elaborated by COGTR/Seae/MF



### Real Estate Receivables Certificate - CRI's according to Law # 12,431/2011 (Article 3) - 2014

	Summary of the Real Estate Receivables Certificates <sup>1</sup> - CRI 's									
Sectors	Sectors Shareholders of Petrobras		Series	Issued Value - RS million	Term Loan	Yield	Value of Investments <sup>2</sup>	Use of Resources		
	Brazilian Government; BNDES Participations S/A - BNDESPAR; Brazilian Development Bank's - BNDES; Social Participation Fund (FPS), managed by BNDES;		232ª	2,350.00	17 years	TR <sup>(i)</sup> + 9,5 % year	Até R\$ 25 bilion	Civil construction project of the Petrochemical Complex of Rio de Janeiro - COMPERJ - in Itaboraí (in the State of Rio de Janeiro).		
Oil and Gas	Brazilian soverign wealth fund - Fiscal Fund for	CIBRASEC	234ª	1,650.00	17 years	TR + 9,5 % year	R\$ 26 billion	Civil construction project of Abreu e Lima Refinery in the metropolitan region of Recife - PE (in the State of Pernambuco).		

Total	4.000.00
Total	7,000.00

Source : Cibrasec and Terms of Securitization of Real Estate Credit Elaborated by COGTR/Seae/MF

### Note:

- (1) Mortgage-Backed securities guaranteed by real estate credits real estate credit certificate CCI representative of bank credit notes CCB issued by Petrobras to Bradesco.
- (2) Investment Amount may reach up to R \$ 25 billion in civil works and R\$ 20 billion in industrial assembly.
- (3) Benefits for non-resident investors: zero income tax rate (IR) and zero tax. In case of investments from countries which are not subject to income tax rate of 20% or more ("tax havens"), tax benefits do not apply.
- (4) Concerning non-resident investors in financial and capital markets.

### Minimum Requirements:

- (i) Fixed rate or linked to price index-linked or TR Referential Rate-linked. Total of partial use of floating rates is forbidden.
- (ii) Weighted average term over four years;
- (iii) No repurchase by the issuer or related party, in the first two years after issuing, nor bond redemption before its due date except in cases to be regulated by the National Monetary Council (CMN);
- (iv) No resale commitment undertaken by the buyer;
- (v) Coupon payments, if any, must be at least semi-annual;
- (vi) Proof that the security is registered in clearing houses duly authorized by the Central Bank of Brazil or the CVM (Brazilian SEC); and
- (vii) Simplified procedure to demonstrate the purpose of allocating the proceeds towards the future payment or reimbursement of expenses, costs or liabilities related to investment projects, including those relating to RD&I.



# Brazilian Infrastructure Bonds Investment Funds - Fixed-Income Investment - Law # 12,431/2011 - June 2017

Infrastructure Bonds Investment funds	Debentures (Infrastructure Bonds)	Time Deposits and Other Financial Securities	Quotas of Investment Funds	Government Securities Repurchase	Brazilian Government Bonds	Other	Net Equity	Debentures / Net Equity
	(R\$ million)	(R\$ million)	(R\$ million)	(R\$ million)	(R\$ million)	(R\$ million)	(R\$ million)	
FIRF - Bradesco C. Privado	87.21	0.00	0.00	3.11	6.85	(0.05)	97.13	90%
FIRF - XP C. Privado	167.32	0.00	3.39	7.25	0.00	(1.29)	176.67	95%
FIRF - CSHG AS 7.7 C. Privado	28.50	0.00	0.00	3.50	0.56	(0.01)	32.56	88%
FIRF - CSHG 392 C. Privado	200.55	0.00	0.00	7.66	3.86	(0.02)	212.05	95%
FIRF - TFO CSHG C. Privado	50.22	0.00	0.00	1.51	4.13	(0.03)	55.83	90%
FIRF - Azienda C. Privado	35.68	0.00	0.00	6.08	0.08	(0.00)	41.83	85%
FIRF - CSHG Omega C. Privado	145.67	0.00	0.00	21.13	2.15	(2.53)	166.42	88%
FIRF - CA Indosuez Master c. Privado	89.70	2.75	2.72	3.22	9.18	(0.07)	107.50	83%
FIRF - Brasil Plural Master C. Privado	94.81	6.65	0.30	3.83	4.78	(0.09)	110.29	86%
FIRF - Bonsucesso C. Privado	15.98	0.00	0.34	1.09	0.00	(0.02)	17.39	92%
FIRF - Alocação C. Privado	151.54	8.52	23.81	0.00	0.00	(0.12)	183.75	82%
FIRF - Fator C. Privado	94.06	2.17	0.00	7.87	13.62	(0.29)	117.42	80%
FIRF - SDEUX C. Privado	8.56	0.00	0.00	0.39	0.37	0.02	9.35	92%
FIRF - Órama C. Privado	14.88	0.00	0.53	1.93	0.00	(0.02)	17.31	86%
FIRF - VIC C. Privado	30.87	0.00	4.06	1.21	0.00	(0.03)	36.11	85%
FIRF - XPCE II C. Privado	88.68	5.14	14.82	6.24	0.00	4.62	119.50	74%
FIRF - Pedra Negra C. Privado	74.76	0.00	1.58	35.80	0.00	39.61	151.74	49%
FIRF - Turmalina C. Privado	44.52	18.99	0.00	0.00	1.59	(0.02)	65.08	68%
FIRF - VIC Supra C. Privado	152.78	0.00	12.65	7.56	0.00	0.01	173.00	88%
FIRF - AZ Quest Master C. Privado	50.33	0.00	1.05	1.25	10.52	(1.65)	61.50	82%
FIRF - Brasil Plural Master TFO C. Privado	50.18	0.00	0.31	9.10	6.18	(0.10)	65.68	76%
FIRF - Daycoval C. Privado	8.72	1.40	0.37	0.92	0.62	(0.02)	12.01	73%
FIRF - Capital Master C. Privado	40.72	9.53	6.35	0.00	0.00	(0.86)	55.74	73%
FIRF - BNP Paribas C.Privado	103.85	0.00	0.00	19.21	24.97	(0.19)	147.85	70%
FIRF - Brasil Plural Master II C. Privado	166.97	8.85	0.30	15.37	11.91	(0.53)	202.87	82%



### Continuation - Brazilian Infrastructure Bonds Investment Funds - Fixed-Income Investment - June 2017

Infrastructure Bonds Investment funds	Debentures (Infrastructure Bonds)	Time Deposits and Other Financial Securities	Quotas of Investment Funds	Government Securities Repurchase	Brazilian Government Bonds	Other	Net Equity	Debentures / Net Equity
	(R\$ million)	(R\$ million)	(R\$ million)	(R\$ million)	(R\$ million)	(R\$ million)	(R\$ million)	
FIRF - BNP Paribas Plus C.Privado	0.00	0.00	0.00	4.98	0.00	(0.00)	4.98	0%
FIRF - SPEED Infra C.Privado	14.16	0.00	42.83	1.78	0.00	1.26	60.03	24%
FIRF - TAO Infra C.Privado	17.45	0.00	2.08	10.19	8.55	(8.50)	29.76	59%
FIRF - Pasárgada C.Privado	11.34	0.00	1.55	0.79	0.00	(0.01)	13.67	83%
FIRF - Águia C.Privado	0.00	15.18	0.00	21.06	6.73	(0.02)	42.94	0%
FIRF - II Alocação C.Privado	12.62	0.00	2.80	11.82	0.00	(0.01)	27.23	46%
Total	2,052.62	79.18	121.84	215.86	116.66	29.04	2,615.19	

Source : Brazilian Securities Commission - CVM

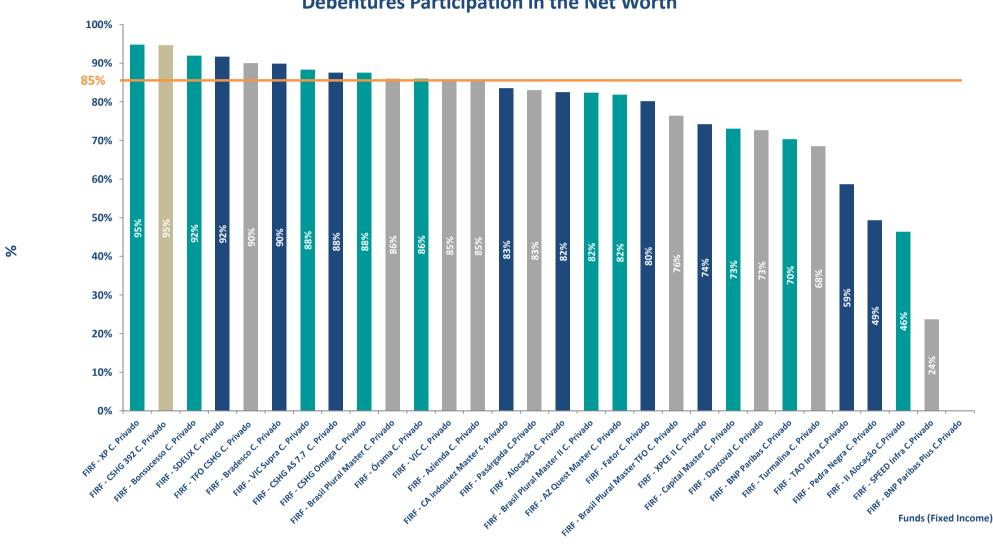
Elaborated by COGTR/Seae/MF

### Note:

(i) Requirements: Investments in Brazilian Infrastructure Bonds, as previously defined, must correspond to at least 67% of the Fund portfolio within the firts two years and at least 85% in the remaining years. After the incorporation of the fund, there is a 180 days period to fulfill the investment requirements above.



# Infrastructure Funds - Fixed Income Debentures Participation in the Net Worth



Source : Brazilian Securities Commission - CVM Elaborated by COGTR/Seae/MF



### FIC-FI -Fund of Funds - Law # 12,431/2011 - June 2017

Infrastructure funds	Quotas of Investment Funds	Time Deposits and Other Financial Securities	Government Securities Repurchase	Brazilan Government Bonds	Other	Net Equity	Fund of Funds / Net Equity
	(R\$ million)	(R\$ million)	(R\$ million)	(R\$ million)	(R\$ million)	(R\$ million)	
FIC - XP Multimercado	173.80	0.00	0.00	0.00	(0.14)	173.65	100%
FIC - TFO Multimercado	35.76	0.00	0.00	0.00	(0.01)	35.74	100%
FIC - CA Indosuez Infra Multimercado	107.50	0.00	0.00	1.91	(0.10)	109.31	98%
FIC - Brasil Plural 30 Multimercado	82.27	0.00	0.00	0.00	(0.19)	82.08	100%
FIC - Geração Futuro Multimercado	26.36	0.00	0.00	0.00	2.07	28.43	93%
FIC - RB Capital Multimercado	49.59	0.00	0.00	0.00	0.09	49.69	100%
FIC - AZ Quest Multimercado	25.64	0.00	0.00	0.00	(0.03)	25.61	100%
FIC - Brasil Plural 45 Multimercado	108.06	0.00	0.00	0.00	(0.15)	107.91	100%
FIC - DLM Multimercado	10.68	0.00	0.00	0.00	(0.01)	10.67	100%
FIC - Geração Futuro II Multimercado	88.71	0.00	0.00	0.00	3.51	92.22	96%
FIC - Banestes Multimercado	6.78	0.00	0.00	0.00	(0.00)	6.78	100%
FIC - Ourinvest Brfasil Plural Multimercado	2.99	0.00	0.00	0.00	(0.00)	2.99	100%
Total	718.15	0.00	0.00	1.91	5.04	725.09	

Source : Brazilian Securities Commission - CVM Elaborated by COGTR/Seae/MF

### Note

(i) Requirements: Investments in Brazilian Infrastructure Bonds, the FIC Funds (Fund for Investment in Quotas of Funds) shall have a term of up to 180 (one hundred and eighty) days, counted from the date of their first payment of FUND quotas, in order to achieve The minimum percentage of ninety-five percent (95%) of its net equity in quotas of the Master Fund. The percentage referred to must be met daily, based on the net equity of the Master Fund of the immediately preceding business day.



### Infrastructure Credit Rights Investment Fund – FIDC - Law # 12,431/2011 - June 2017

Infrastructure Credit Rights Investment Fund	Credit Rights	Time Deposits and Other Financial	Quotas of Investment Funds	Government Securities Repurchase	Brazilian Government Bonds	Other	Net Equity	Credit Rights / Net Equity
	(R\$ million)	(R\$ million)	(R\$ million)	(R\$ million)	(R\$ million)	(R\$ million)	(R\$ million)	
FIDC - BB Votorantim Highland Infra	393.86	0.00	0.00	0.00	16.46	2.64	412.96	95%
Total	393.86	0.00	0.00	0.00	16.46	2.64	412.96	

Source : Brazilian Securities Commission - CVM Elaborated by COGTR/Seae/MF

#### Note

- (i) Benefits for non-resident investors: zero income tax rate (IR) and zero tax. In the case of investments from countries which are not subject to an income tax rate of 20% or more ("tax havens"), tax benefits don't not apply.
- (ii) The fund must have a minimum term of six years.
- (iii) No full or partial payment for the main quotas during the first two years counted as of the closing date of the public offering of quotas that make up the initial assets of the fund, except in cases of early settlement of the fund provided for in its regulations;
- (iv) No acquisition of quotas by their seller or transferor or by parties related to these except in the case of quotas subordinated to others for purposes of e payment and redemption;
- (v) Deadlines for partial redemption of quotas, including those from incorporated income, if any, must be at least 180 days one hundred eighty days apart;
- (vi) Proof that the quotas are admitted to trading on an organized securities market or registered in a registry system duly authorized by the Central Bank of Brazil or the CVM (Brazilian SEC) under their respective areas of competence;
- (vii) Simplified procedure to demonstrate the purpose of allocating the proceeds of the transaction to investment projects, including those focused on research, development and innovation;
- (viii) At least eighty-five percent of equity represented by receivables, and the remaining portion by federal government securities, repurchase agreements backed by government bonds or quotas from mutual funds that invest in federal government bonds.



### FIP-IE and FIP-PD&I¹ under the terms of Laws # 11,478/2007 and # 12,431/2011 - June 2017

Infrastructure funds <sup>2</sup>	Stocks	Investment Fund Quotas	Federal Government Bonds	Government Securities Repurchase	Simple Debentures	Other Applications	Forward Market - Buyer	Other Values	Net Equity
	(R\$ million)	(R\$ million)	(R\$ million)	(R\$ million)	(R\$ million)	(R\$ million)	(R\$ million)	(R\$ million)	(R\$ million)
FIP-IE Infra ANESSA	122.50	0.00	0.00	0.00	0.00	0.00	0.00	(0.05)	122.46
FIP-IE Infra XP OMEGA I	107.11	0.35	0.00	0.00	0.00	0.00	0.00	(0.04)	107.42
FIP-IE Infra Votorantim Saneamento	0.00	0.01	0.00	0.00	0.00	0.00	0.00	0.00	0.01
FIP-IE Infra BB Votorantim Energia Sust. I	27.92	18.53	0.00	0.00	0.00	0.00	0.00	(4.90)	41.55
FIP-IE Infra BB Votorantim Energia Sust. II	137.55	84.59	0.00	0.00	0.00	0.00	0.00	(24.38)	197.77
FIP-IE Infra BB Votorantim Energia Sust. III	132.22	93.35	0.00	0.00	0.00	0.00	0.00	(24.04)	201.53
FIP-IE Infra Energia Renovável	401.89	0.00	0.00	0.00	0.00	0.00	0.00	(0.04)	401.85
FIP-IE Infra Pátria Energia Renovável	43.25	0.00	0.00	0.00	0.00	0.00	0.13	(0.02)	43.35
FIP-IE Infra Porto Sudeste Royalties	2,936.49	0.57	0.00	0.00	0.00	0.00	0.00	(0.15)	2,936.91
FIP-IE Infra Olime	10.00	0.00	0.00	0.14	0.00	0.00	0.00	(0.00)	10.13
FIP-IE Infra TRX Infra I	6.84	0.62	0.00	0.00	0.00	0.00	0.00	(0.16)	7.30
FIP-IE Infra Prosperidade	111.80	0.44	0.00	0.00	0.00	0.00	0.00	(5.02)	107.22
FIP-IE Infra Origem	239.76	0.22	0.00	0.00	0.00	0.00	0.00	(175.06)	64.93
Total	4,277.33	198.69	0.00	0.14	0.00	0.00	0.13	(233.86)	4,242.43

Source : Brazilian Securities Commission - CVM Produced by COGTR/Seae/MF

### Note:

(1) FIP-IE: Investment Fund (investment in infrastructure) and FIP-PD & I: Investment Fund for Participation in Research, Development and Innovation-Intensive Economic Production.

(2) (i) The FIP-IE and FIP-PD&I must have a minimum of 5 quota holders and no quota holder may hold morre than 40% of the quotas issued by Fund (FIP-IE or FIP-PD&I) or earnings above 40% of the fund's earnings.

(ii) The FIP-IE and FIP-PD&I must be closed-end fund.

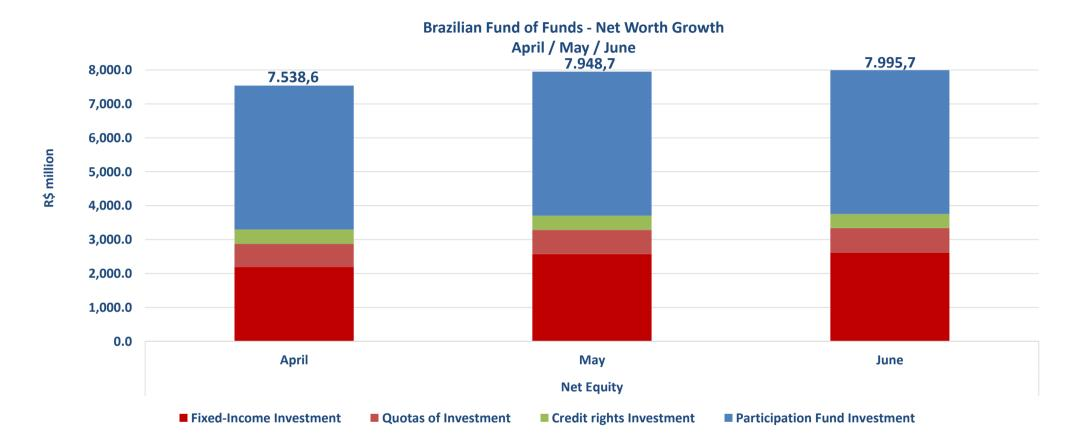
(iii) The FIP-IE and FIP-PD&I must maintain a minimum of 90% of its net worth invested in shares, subscription bonds, debentures (convertible or not into shares) or other bonds issued by either a publicly ou closely-held company.

(iv) The company must be aware of infrastructure projects related to the energy, transportation, water and sewage treatment, and irrigation sectors.

(v) The FIP-IE and the FIP-PD&I must participatein in the decision-making process of the issuer company with effective influence on the definition of its strategic policy and management.

(vi) Taxes: exemption for individuals and 15% rate for companies.





Source: Brazilian Securities Commission - CVM Produced by COGTR/Seae/MF



## **Secretary for Economic Monitoring**

Mansueto Facundo de Almeida Júnior

## **Undersecretary**

Angelo José Mont'alverne Duarte

### Coordinator

Andrey Goldner Baptista Silva

### **Technical Team**

Alexandre Araújo Carneiro Francisco Mendes de Alencar Filho Marco Antonio de Gouvêa

### **Support**

André Gustavo Borba Assumpção Haui